[OMCHETTE

taking you to the front











IMPALA SS

SEE YOUR

or call 1-800-423-3110 or 1-360-453-2030 Fax: 360-453-2031 Mon-Fri 6:30 am-4pm Pacific Time



VISIT LONGACRE ONLINE

www.longacreracing.com



ONLINE CATALOG

 Everything you need to know about Longacre products: photos, detailed product descriptions, instructions and tech tips

TECH ARTICLES

• Helpful tech information on a variety of racing topics

DEALER LOCATOR

Need help finding a Longacre part?
 Use our Online Dealer Locator to find a distributor near you.

COVER PHOTO BY LEIF TILLOTSON, THUNDER ROAD





Our new custom built 51,000 square foot building is in Monroe, Washington, a suburb of Seattle. Everything is under one roof - manufacturing, engineering, warehousing, shipping and accounting.

ALPHABETICAL INDEX:

A-Arm Spacers25
AccuLevel™61
Adel Clamps58
Air Cleaner Studs76
Air Density Gauges - All 63
Air Tank with Filler Gauge 34
Air Riveter62
Battery Cable and Parts 58
Battery Disconnects 56
Battery Jumper Posts 56
Bolt-On Accessories 68-69
(drink holder, radio box, etc)
Brake Balance Adjusters 66
Brake Balance Gauges 52, 66
Brake Lines, Kits, Fittings 67
Brake Bias Testers52, 66
Brake Bleeder Bottles67
Bump Steer Gauge31
Car Covers 59
Cases (misc)78
Caster Camber Gauges 24-27
CC Gauge Adaptors 26
Chassis Height Checkers 23
Clipboards (with Stopwatches)44
Coil Spring Testers30
Coilover Wrench60
Comp. Tester (engine) 62
COMPUTERSCALES™ 10-18
Cordless Impact Guns 43
Cornerweight Scales 10-18
Dash Panels 46-51
Data logging tach49, 51
Digital Caliper61
Digital Caster Camber 24-25
Digital Level25, 61
Digital Tach49
Digital Tire Gauges35

Door Bar Padding	74-75
Ourometers	
Electric Fuel Pump Shutoff	
irebraid Insulation	
loor Mats	
iller Tire Gauges	
uel Line	77
Fuel Line	53
Gas Can Weigher	16
Gauges	49-51
Gauges	46
Gauge Panels	46-51
Gloves (pit gloves)	65
land Riveter	62
HD Steering Nose Pad	72
Header Bolts	63
Header Insulation	64
Header Ins. Ties - SS	64
Helmet Hooks	68
Hood Pin Kits	
Hot Lap™ Timers	
Hydraulic Clutch Lines	
gnition Switches	
mpact Gun	
nsulation	
R Pyrometers	
Kart Scales	
Cart Setup Fixture	
Cart Camber Gauge	
ap and Chassis Charts	
aser Leveler	
aser Pyrometers	
.eakdown Tester (engine)	
.exan Cleaner & Polish	
ongacre Gear	79
ug Nut Sockets	
Magnetic Drain Plugs	63

Memory Tire Pyrometers	
Mirrors	.69
Modular Dash Panels	
Nose Pad	
Oil Filter Cutter	
Paint Pen (tire)	
Pit Impact Gun	
Platen	. 20-2
Plum Bobs	
Pyrometers	
Radiator Caps	
Rear End Breathers	
Roll Bar Padding	
Roll-Off Levelers	. 20-2
Safety Wire Pliers & Wire.	
Scale Carts	
Scale Laser Leveler	
Scale Pad Specs	
Scale Pad Box	
Scale Ramp System	
Scale Setup Fixture	
Scale Systems	
Scales, high Capacity	
Shifter Knobs & Arms	
Shock Inflators SideSliders™	.34
Slip PlatesSlip Plates	
Sockets (lug nut)	
Sockets (lug nut) Spark Plug Viewer	
Spoiler Supports	.03 71_
Spring Rubbers	./T
Spring Kubbers Stagger Tools	
Stagger Tape	
Steering Wheels	
Steering Wheel Discon	
Stepper Motor Gauaes	

otepper Motor lachs	49, 51
Stopwatch Clipboards	44
Stopwatches	45
Switches	
Switch Panels	54-55
Tachs	48-49, 51
Tach Panels	48, 51
Throttle Linkage Kit	77
Throttle Return Kits	76
Throttle Stop Brackets	76
Timing Systems	45
Tire Hardness Testers	39
Tire Marking Sticks	32
Tire Pressure Gauges	32-37
Tire Pyrometers	40-41
Tire Pyrometer Probes	41
Tire Roll Out	28
Tire Scribes	29
Tire Temp Charts	44
FIRELIEFS [™]	38
Toe-In Gauges	28, 29
Toe Plates	
Track Mats	
Trailer Hitch Bumpers	74
Tread Depth Gauges	39
Turn Plates	19, 28
Valve Core Tools	32
Valve Spring Tester	30
Valve Stems, Tools	
Warning Lights - Engine	
Weather Pack Connectors	
Weatherproof switches	
Wireless scales	
Wiring Harness - Panels	

DUR MANAGEMENT TEAM

LACK **JAYNES**

President

Jack is the founder of Longacre Racing. He has been developing products for the racing industry for over 40 years, beginning with the building of complete engines for many prominent racing teams. Today he oversees Longacre's operations and works on future new products with the talented staff.



Logistics & Purchasing Manager

Former NASCAR NW Series champion Drove 3 years in the NASCAR Craftsman Truck Series



ERIN JAYNES

Production Manager

Erin is in charge of day-to-day prodiction scheduling. Her business background here has been in accounting and administration. She comes from a racing family going back to short track racing in southern California. She has been with the company since 1999.



SHANE BILES **Service Department**

2 Time Speedway Karting Champion Multi Time Winner NASCAR NW Series Multi Time Winner NASCAR Weekly Series NASCAR NW Series Champion Crew Member Shane runs our customer service department and handles repairs and returns.



Machine Shop Manager

Mike comes from a background in tool and die design and manufacturing. He brings a wealth of knowledge to help us produce quality parts. He keeps our CNC machining department humming.



100 DESCRIPTION

Tom has a long history of involvement in auto racing as an open wheel driver and as a track promoter. Tom currently heads up the sales division.

GARY LEWIS

Sales Floor Lead

Montana 200 Winner 2007, 2008, 2009, 2010 Idaho 200 Winner 2007, 2008, 2009

NOS Road Course Winner 2008, 2009, 2010



Gary is a long standing Longacre team member. His experience with Longacre spans over manufacturing, testing and sales for over 17 years. His 25 years of hands on racing experience is a tremendous value to our team. Gary knows exactly what it takes to run up front as shown with his multiple NASCAR, ARCA and ASA championships.

MISTY CREEL

International Inside Sales

Misty has been managing a segment of our domestic sales and all of our exports for 5 years. Her strong accounting & administration background have become key in managing the many facets of the exporting side of our business. She has been with Longacre since 2002.



Controller



Karla has more than 20 years of Accounting and Management experience across many industries. Her responsibilities include our accounting and human resource departments. She has been with Longacre since 2000.

SHELBY WILLIAMS

Shipping & Receiving

Shelby has been with us for many years in the accounting department. Recently she made a move to the shipping department where she is using her accounting detail skills to be sure your order is pulled and packaged correctly.







DUR COMPANY:

At Longacre, we have innovated many pieces considered standard equipment now - electronic wheel scales, dash and switch panels, caster camber gauges, memory tire pyrometers, and many more. Our goal is to continue to use our experience to produce better, more reliable innovative parts and pieces for teams who take their racing as seriously as we do.



Our in-house CNC computer controlled machining centers assure you of the highest quality and consistency in parts... as well as on-time delivery.





Our CAD department allows us to model new products before they are ever built. Once design is finalized the machining information is sent directly to the CNC machines.





We assemble your parts with care and precision. We know you count on them and we want you to count on us too.

Your trust is valuable to us.





Final QC and packaging takes place here. Whenever practical, products are display packaged so you can better see what you are getting at your local dealer.





We try hard to maintain inventory levels that will meet your needs. Our 51,000 s.f. warehouse is often bulging with parts waiting to be shipped to a dealer near you that's

longacrel





longacre

PRODUCTS



- 2" face w. extra thick bumper
- Reads to .2 psi large numbers
- Air release button, hi-flex hose

#50345 **0-60 psi......\$37.95**

#50347 **0-100** psi......\$37.95 (replaces #50348)



AUTO-FILL TIRE INFLATOR/ DEFLATOR

- Automatically fills tires to pre-set pressure while you do something more important
- Also bleeds off tires at an adjustable rate
- Regulator and gauge, hose w. clip-on chuck, regulator valve

#50581.....**\$49.95**

DIGITAL DUROMETER

NEW Digital Readout

(Shore 'A' scale)

Straight edge on base to 'rock' durometer for more consistant results

Non-slip coating for better grip

Accurate, easy to use, 'Hold' feature for hard to get at places

Includes Silver case

#50547.....**\$99.95**

Combination Digital durometer and tread depth gauge (dial type)

#50557.....**\$114.95**

See page 39

Includes Silver case



GAUGE FOR TOP PROFESSIONALS AND ANY SERIOUS RACE TEAMS

- Accurate to .1%, reads in .1 psi on a large graphic display
- Saves all 4 tire pressure readings on the display
- Back light for nite use • Inc. Silver case shown
- 3 high volume bleed-off buttons for fast setting on pit stops

You can even connect a Longacre tire probe (not incl.) to use this gauge as a pyrometer.

#50365.....**\$324.90**



HANDY SCALE CART

Improved for 2012

See page 56

PUSH-PULL BATTERY DISCONNECT

 Shut off your entire electrical in an emergency - with just a quick 'hit'

#45749.....**\$24.95**











- · Larger face, easier to read accurately
- More sensative to small changes
- Comes w. Silver case
- Can be field-calibrated

See page 63

#50889.....\$124.90 (replaces #50888)

NEW 2012 MODEL Iwith larger 3 1/2" dial

DIGITAL AIR DENSITY GALGE

- Accurate electronic Air Density measurement with easy-to-read digital display
- Shows your baseline so you don't forget. PLUS A red LED flashes to let you know if you need to change jets • Also displays current temp and barometric pressure

#50887.....**\$198.00**



See page 63

STAGGER GAUGES

• Roller on one end makes measurements easier

• 3/8" thick T6 billet aluminum arms for rigidity and more accurate readings

Save your

knees and shins!

See page 31

ROLLER WITH





#50846 Stagger Gauge w. Roller.......\$89.95

TRAILER HITCH BUMPER

See page 74



Low cost insurance - no annual premiums



- Uses material similar to our Hi Density roll bar padding for good protection
- Held on with wire ties (incl.)
- Easy to install without removing the ball takes less than 1 minute
- Doesn't interfere with normal
- Fits most hitches with no modification (many others w. only slight modification)
- #65885.....**\$14.95**

STEPPER MOTOR MEMORY TACH

What is this?

"Stepper motor" tachs and gauges use a small electric motor to drive the pointer. It is more precise than the more common 'aircore' instruments whose accuracy can be affected by the windings. Many professional race teams - NASCAR™, etc. - are switching to this style of gauge and tach for the improved accuracy and response (see the in-car TV cameras).



See page 49

SMi AccuTech®

SM iTM 4-1/2" Memory tach

• Maximum RPM recall Just push the Recall button

High RPM Warning light - 2 stage

First warning can be set for just over your normal maximum RPM, the second stage at the redline. You get a warning of too many revs before you blow an engine. Can also be used as a 2 stage shift light.

LED back light

Back light shows thru the dial face PLUS the pointer is LED illuminated to make this the easiest tach to read - and super sharp looking too.

• Stepper motor precision tach at an affordable price

#44384.....\$189.00

AccuTech® Stepper Motor DATA LOGGING DLi tach

- Records RPM all around the track. Replay in the pits to see highs, lows, & everything in between
- Records and stores up to a full hour, in multiple sessions if you wish or just maximum RPM
- Easy playback at real time speed, 1/3 speed (to spot rapid changes in RPM), or double speed
- You can even pause and back up to see something over again
- In replay mode the digital timer lets you track when & where on the track the RPM was recorded
- This tach is compact and liteweight. Numbers are LED back lit and the pointer is illuminated

#44390.....\$298.00

See page 49

Additional Handy Features

- A 2 stage High RPM warning light helps prevent overreving expensive motors.
- 6 LEDs on the left side can be set to indicate pit road speed limit. Set at the RPM you want. The first one comes on 500 RPM lower, the second at 400 RPM lower, etc., until all 6 are on.

Can also be used as a sequential shift light.





Accutech stepper motor gauges

See page 50

The next generation in instrumentation.











OP 0 -100 psi...\$109.90

#46535 FP 0 - 15 psi...\$109.90

> #46548 WT 100°- 340° ..\$89.95

WT 100°- 280°...\$89.95

#46553 OT 100°- 340°...\$89.95 Volt 8 -18 V...\$89.95

#46538 FP 0-100 psi ..\$109.90

#46550 OT 100°- 280° ..\$89.95

'STEPPER MOTOR' RACING GAUGES

Stepper motor gauges use a small electronic motor that only turns in tiny fractions of a rotation to drive the pointer. It is electronically controlled by a sensor mounted on the motor. Many professional race teams - **NASCAR**TM, etc. - are switching to this style of gauge for the improved accuracy and functions (see the in-car TV cameras). • Built-in Ultra Bright LED 2 stage warning lights - 2 setpoints easily adjusted to your needs (oil pressure has 3 setpoints).

Since oil pressure is so critical it has 3 set points. You can set the first just below normal running pressure. At this point the LED comes on. Set the second lower. Set the third at the lowest you can tolerate - the LED flashes **PLUS** the gauge backlight changes color and starts to flash. It's hard to miss this - day or night

STEPPER MOTOR GAUGES IN MODULAR PANELS

BUILD YOUR OWN PANEL - the way **you** want it

Any combination of gauges, in any order. Easy to install, plug-in wiring, built-in adjustable warning lights. Liteweight molded ABS panels w. Carbon Fiber look.







Stepper Motor memory tach panel



See page 51

Data Logging tach w. pit road speed indicator/shift lite/high RPM warning



HERE'S A NEW STYLE OF SCALE PAD LEVELING FIXTURES. MODULAR DESIGN GIVES YOU ADDED FLEXIBILITY.

It starts with individual Billet aluminum levelers. These are CNC machined for extreme accuracy and have a full floor for best scale pad support and deflection strength. Swivel adjusting feet pop out to make storage easier. This base holds just the scale pad.

Roll-offs: These attach to the Billet Levelers with clip-on brackets and assemble in just seconds. They are available in 18" and 30" lengths. (Some 1 piece roll-off fixtures have only 12" - 14" of roll-off area. Sometimes that's not not quite enough.)

There is even a roll-off attachment that holds Longacre™ turnplates for setting caster on the fixture.

And you can add to your system in the future as your needs change. Get just what you need now, add to it later.



Billet Scale Pad Levelers

- CNC machined T6 aluminum
- 4 pop-out swivel feet for convenient storage

#72840 for 2-1/2" pads \$1195.00 set of 4

#72842 w. $\textit{SideSlider}^{\text{TM}}$ in LF - set of 4 \$1349.00 (not shown)





Roll-offs only- quickly attach to Levelers with 2 pop-out feet for convenient storage 18" #72850... \$495.00 set of 4 (above) 30" #72852....\$549.00 set of 4 (below)



Roll-offs for turnplates - attach to front of levelers w. 2 pop-out feet for convenient storage #72856 \$449.00 set of 2 (turnplates not incl.)

See page 21

RIGID LOW DEFLECTION PADS GIVE THE MOST ACCURATE SETUPS POSSIBLE.

A quick comparison

Longacre[™] scale pads have elaborate computer designed internal strengthening ribs for maximum rigidity. This minimizes pad deflection and gives you the most accurate, consistent readings possible with a single cell pad. Without these strengthening ribs the pad would flex excessively and affect your weights. This same engineering principle is why bead rolled or folded sheet metal is much more rigid than flat.

Longacre[™] Single Cell LMF™ Pad



Typical deflection
Wheel centered .018" Wheel offset .094"
Pad weight 15 lbs.

On the other hand

Many other brands with "billet" pads are not true billets but simply 1/2" thick flat aluminum plates bolted to a load cell. They look nice from the outside but do not have as much needed rigidity to give you the most accurate readings, especially if the wheels are not perfectly centered on the pads or if you have high camber. And they are heavy - 23 lbs. vs. 15 lbs.

True billet pads start with much thicker material for rigidity. The excess is then machined away to save weight, leaving strengthening ribs in the critical areas. This makes a very good pad - but is extremely expensive to produce. Scale systems with TRUE (deluxe) billet pads can cost \$1100 more than flat plate "billet" pads - and are no more rigid than Longacre's LMF™ pads! Be sure you know and understand what you are looking at.

sheet metal 1/2" thick plates shield

Typical "billet" pad from some manufacturers. 2 flat plates and a single load cell

Without strengthening ribs these pads will actually flex more and even require the inside of the plates to be machined to clear the cell. The 'bar' between the upper and lower platform is actually a sheet metal shield with no structural function.



Typical deflection

Wheel centered .025" Wheel offset .130" Pad weight 23 lbs.

Longacre[™] Dual Cell LMF[™] Pad



Typical deflection

Wheel centered .007"
Wheel offset .017"
Pad weight 23 lbs.

For the lowest deflection

Dual Load Cell pads give you the lowest deflection of all. The design allows the dispersal of stress over a much larger area of the pad to minimize platform deflection. You get the least deflection and the most accurate, consistent setups possible.

Pad deflection for these tests were measured at the edge of the pads using an 800 lb. test weight. Tests were run both with weight centered and offset by 4" to simulate camber.

NEW LOW DEFLECTION LMF SCALE PADS WITH

DUAL

Dual cells give you a much more rigid platform than any single cell pads can. The lower deflection significantly improves accuracy and consistency, particularly for critical cross weight.





These new pads are fully CNC machined to a dead flat finish - to within just .005" - for the ultimate in accuracy.

Currently available with several model scale systems, including our new Wireless. See pages 12 & 13.

NEW scale pads - many are fully CNC machined with computer designed internal ribs for rigidity.

TRADITIONAL SINGLE CELL LMF PADS

These new pads are fully CNC machined to a dead flat finish - within just .005"

These are standard equipment on





Computer designed internal ribs give strength and rigidity without excess weight

LMFTM LIQUID METAL FORGING.

Most of our scale pads are produced by this new state-of-the-art process that gives high material strength plus allows intricate internal ribs that give you as rigid a pad as possible for the most accurate chassis weights, without excess pad weight or cost.

SATIN FINISHED PADS

These new pads have a proprietary Satin finish & are flat to within .010"

These are standard equipment on our basic scale systems.

the cables







THE ULTIMATE IN CONVENIENCE. €9#₽UTERSCALES® Operates just like our cable systems.

Simple to use, just turn it on.

Shows all 4 wheels & all partial % plus an 8 slot Memory



Pro Wireless system includes:

- Fully CNC machined pads dead flat within .005" with built-in Wireless transmitters
- Pad storage box for easy transportation

• 8 slot easy-access Memory

- A compact control box with Wireless receiver
- See page 12 for a detailed description of control box functions

Switches easily

Batteries last a season or more. No weekly recharging needed here. Display can be easily customized to your preference. Transmitters are built into the pads for protection, no external antennas or modules to get damaged. They use the very latest 80215.4 DSSS wireless protocol at 2.3 gHz for the ultimate in security and reliability.

\$1995.00 #72711 w. single load cell CNC machined pad.



TRANSMITTERS ARE COMPLETELY ENCLOSED INSIDE THE PADS FOR PROTECTION.

No antennas to knock off, no fragile external modules dangling off the side.

BASIC WIRELESS MODEL - EASY TO USE!





Accuset II

control box in Silver case, 4 pads

- 4 line display shows all weights and partial %.
- LMF™ Satin finished pads with single load cells

#72701 **AccuSet™** control box, 4 Wireless pads, Silver case\$1645.00



All 4 wheel weights plus Cross.



Optional wheel weight display - below (inc. Total).



All your partial weights.



Optional partial % display - below (inc. Front & Right).





RETROFIT WIRELESS SYSTEMS

Upgrade your system

#72800

Basic control box & 4 pad modules \$1125.00 Call for details - others available on special order





To protect your pads

(they have electronics inside) we strongly recommend our optional pad storage box.

#72292 Optional scale pad storage box.....\$199.95

COMPUTERSCALES DXI MODELS

These 2 Pro models have CNC machined pads and Premium HD Yellow cables with billet AN connectors and locking rings.



FULLY ENE MACHINED SCALE PADS

WITH SINGLE LOAD CEL



MODEL 🖹

FULLY ENE MACHINED

DEFLECTION DUAL

NEW LMF™ pads are fully CNC machined to a dead flat surface - within just .005" and have internal strengthening ribs for rigidity (see page 8). The electronics show all 4 wheel weights on separated displays plus a 4 line display that gives you all partial weights and % at the same time. This can be easily customized to your preference, line by line. Display just what you want, nothing you don't. No information overload here. (see close-up below).

• Easy-to-use 8 slot Memory

HD Yellow cables, Billet AN connectors w. locking nuts & gold plated contacts

MDDEL (1:) Traditional single load cell pads, CNC machined with internal strengthening ribs. #72609 w. SINGLE load cell pads.......\$1445.00

DUAL load cell pads, which give you a more rigid platform with less deflection........#72652 w. DUAL load cell pads......\$2195.00

These scales use the latest low power electronics. They run on replaceable batteries that only need to be changed once a year or less. No recharging needed.



SEMI-PRO MODEL WITH SATIN FINISHED SCALE PADS AND RED HI-FLEX POLY CABLES



NEW LMF[™] pads are flat to within .010" Elaborate internal webs to minimize flex, yet lightweight, about 15 lbs. each

COMPUTERSCALES OXI"





A NICE STEP UP FROM ECONOMY MODELS - AT A GREAT NEW PRICE

- Shows all 4 wheel weights on separated displays.
- Also shows ALL partial weights and %- at the same time
- High quality Red HiFlex cables with Billet AN connectors
- Deluxe Silver carrying case protects electronics & stores cables



NEW this year - a great system for first year or seasoned teams.

#72601**ONLY** \$1149.00

You can easily customize the 4 line display to your preference, line by line. Choose just what YOU want - Left, Right, Front, Rear, Cross, "Bite", Total, etc. No cluttered display here.



THESE SYSTEMS COME WITH 12" X 12" PADS

[1100 LB. CAPACITY]

COMPUTERSCALES®

GREAT FOR IMCA CARS, LEGENDS, DWARF, MINI CUP, KARTS, ROAD RACING FORMULA **CLASSES**

- Display shows just the info you want, nothing extra. Get all partial % w. 1 button
- Uses 12" x 12" x 1100 lb. capacity powder coated pads



#72582......\$**998.0**







Shows all wheel weights



All partial weight %



Optional displays - Wheel Weights and Partial %

OR





WIRELESS MODEL

- No cables to work around. Transmitters are completely enclosed inside the pads for protection.
 - Inc. Wireless control box (see box above) & CNC machined 12" x 12" pads.
 - 2 year limited warranty

#72690 with 12" CNC machined 1,100 lb pads.......\$1,849.00

HIGHER CAPACIT SYSTEM 2500 LBS./PAD

10,000 TOTAL

- 15" x 15" x 4" tall HD pads
- Battery powered lb. or kgm
- 4 pads, control box, cables, case

Several options available: Call for details.



GAS CAN WEIGHER

- Weigh gas can during a pit stop to determine fuel mileage
- Reads to 1/10 lb.
- 12" x 12" platform
- Battery powered
- 350 lb capacity

#72330.....\$749.00

To protect your pads

(they have electronics inside) we strongly recommend our optional pad storage box.

#72280 12" Pad storage box......\$185.00







BASIC SYSTEM WITH LMF SATIN FINISHED SCALE PADS

Pads are flat to within .010". Elaborate internal webs tminimize flex. Light weight - only about 15 lbs. each

EDHPUTERSCALIS® Accuset III (III)

SIMPLE TO USE - JUST PUSH A BUTTON TO GET EVERYTHING YOU NEED SIMPLE, UNCLUTTERED DISPLAY - NO UNNEEDED INFORMATION

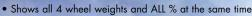
- Shows all 4 wheel weights plus Cross Weight Push one button for all partial % NEW Heavy duty Red HiFlex cables & Billet AN connectors
- Includes deluxe Silver carrying case for electronics & cables LMF ™ 15" low profile pads with Satin Finish Face is slanted for easier viewing





SCALES FOR KARTING





- 1/10% accuracy CNC machined 400 lb. capacity pads
- Memory holds 8 complete chassis setups with instant recall
 - Luggage grade silver case, heavy duty Billet connectors and Yellow cables
 - Billet connectors with gold plated contacts

#72628 w. NEW 12" CNC pads \$1229.00

12" CNC MACHINED KART PADS Extra rigid design for greater accuracy and consistency





BASIC MODEL

- NEW large 4 line display shows all 4 wheels and ALL partial %
- CNC machined dead flat pads 400 lb. capacity
- Easy to use just set them up and turn them on
- 1/10% accuracy 2-year limited warranty
- · Molded carrying case and heavy duty Red cables

#72624 w. NEW 12" CNC pads \$998.00





- Uses the very latest 802.15.4 DSSS wireless protocol at 2.3 GHz for the ultimate in security & reliability.
- Power consumption is very low.
- No cables to work around. Transmitters are completely enclosed inside the pads for protection.
- System includes Wireless control box in silver case & 4 CNC machined 12" x 12" 400 lb capacity pads.
- To protect your pads (they have electronics inside) from damage we strongly recommend our optional
- · 2 year limited warranty

#72750 with 12" CNC pads......\$1,798.00




BILLET ALUMINUM

KART SETUP FIXTURE

- · Billet aluminum for optimum rigidity and accuracy
- Light weight with detachable legs for compact storage
- Sizes for all kart pads


#72959	for 8" kart pads\$549.00
#72960	for 10" Basic kart pads \$549.00
#72961	for NEW 12" CNC kart pads\$549.00
#72962	for NEW 15" CNC kart pads \$549.00

(Scales shown sold separately)





SideSliderTM FOR BIND-FREE SETUPS CHASSIS ROLLER SLIP PLATE



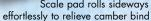
SEE HOW THE LF PAD SLIDES SIDEWAYS, RELIEVING CAMBER BIND

When you lift your car to put it on scales the front wheels camber in at the bottom. As you let it down the wheels


must be allowed to freely camber back out or there will be a small residual bind in the chassis. This will make your wheel weights (and your setups) less than perfect. To avoid this the front wheels must be able to easily move sideways.

With SideSlider™ your front wheels can move sideways effortlessly to relieve any camber-induced bind. This will assure you the most accurate, consistent setups possible.









- Rollers are made from a tough, low friction polymer
- Install under Left Front wheel (it has the most camber change)
- 3 spacers are included to re-level your setup
- Use on any smooth floor surface
- 2 SideSlider™ systems avail. for independent rear suspensions

#72870 1 SideSlider™ & 3 spacers.........\$94.95

#72872 2 SideSliders™ & 2 spacers \$149.95

(for cars w. independent rear suspensions)

You use ball bearing A frames pivots, low friction ball joints, greasable heim joints, and even ceramic bearings all to eliminate suspension friction. Don't set up your car with even a small bind at the scale pads.

What happens to your wheel weights when you turn the front wheels?



"3D" Ball Roller SideSliders TM

A DIFFERENT KIND OF SIDE SLIDERTM 3 WAY SLIP PLATES FOR BIND-FREE SETUPS WITH WHEELS TURNED

These SideSliders move in 3 directions - sideways, front & back, and they rotate. They are great for checking wheel weights with wheels turned. See what happens to your wheel weights w. different caster settings. And they make a good basic set of turnplates for setting caster.

- Install under both Front wheels
 MUST BE USED UNDER SCALE PADS
- Supported on ball bearings made from a low friction polymer
- 2 spacers are included to re-level your setup Use on any smooth floor surface

#72875 "3D" Ball Roller SideSliders TM (2 plates and 2 spacers) \$298.00



ROLL-OFF LEVELERS



- Roll car off scale pads, then back on again to minimize side bind
- Rigid formed and welded aluminum construction
- 6 HD Pop-Out swivel feet for easy leveling on most any surface
- Wheel stops on two roll-offs for safety

#72906 For 2 1/2" scale pads...\$998.00 Set of 4 (with Pop-Out feet)



ROLL-OFFS WITH BUILT-IN SideSlider™

See page 19 for *SideSlider™* details

#72920 Set of 4 rolloffs w. SideSlider™ in LF & Pop-Out feet........\$1149.00

FEET POP OUT FOR QUICK & COMPACT STORAGE

POP BACK IN FOR QUICK SETUPS





INDIVIDUAL SCALE PAD LEVELERS

- For a quick, accurate setup anywhere 4 HD swivel feet (NOT pop-out style)
- Lightweight aluminum, take them to the track

#72900 for 15" pads (12" pads also) - set of 4......\$479.00







SCALE PLATEN SETUP FIXTURE

- Sets up quickly and easily
- Extra rigid for accurate measurements
- Now with 24 swivel adjusting feet for maximum stability
- 4000 + lb. capacity
- Wide runners and ramps
- Adjusts for car's track and wheelbase
- For machined 2.5" pads Ships truck freight only.

This is the traditional style of platen setup fixture. See the facing page 21 for a new style with some added benefits.

#72943 Set Up Platen for 2.5" pads - with adjustable spanners - 90" - 110" wheelbase......\$2949.00

#72944 Extra ramps for adjustable Platen - (to make pass-thru system).......\$525.00

#72928 Front roll - off extensions - (mounts to front pontoon, set of 2)......\$429.00

SCREW-IN SWIVEL FEET

Pack of 2 (not pop-out) 1/2"- 13 thread #72894 4".....\$30.95 Pack of 2 #72898 8"\$45.95 Pack of 2

POP-OUT FEET

Pack of 2 *Pop-Out* replacement swivel feet (ONLY for roll-offs designed for pop-out feet)

#72896	4"	\$39.95	Pack of 2
#72899	8"	\$54.95	Pack of 2



EXTRA SET OF POP-OUT FEET FOR ROLLOFFS FOR THE SHOP SAVE TIME SETTING UP

If you tour, have an extra set of pop-out feet. Level your rolloffs in your shop with these feet, then mark them so they go back in the original place. Take the first set on the road with you. When you get back put the shop set back in and your roll-offs are set up and leveled - instantly. Save tons of time & hassle.

Set of 24 Pop-Out-Feet - marked - with storage case
#72895 Standard 4" length\$424.95

HERE'S A NEW STYLE OF SCALE PAD LEVELING FIXTURES. MODULAR DESIGN GIVES YOU ADDED FLEXIBILITY.

It starts with individual Billet aluminum levelers. These are CNC machined for extreme accuracy and have a full floor for best scale pad support and deflection strength. Swivel adjusting feet pop out to make storage easier. This base holds just the scale pad.

Roll-offs: These attach to the Billet Levelers with clip-on brackets and assemble in just seconds. They are available in 18" and 30" lengths. You can set up the system to roll back off the pads, forward off the pads, OR you can put one in front and one behind the pad: roll forward, back, then on to the pad. They have pop-out adjusting feet also.

Plus you can get a *Billet Leveler with SideSlider™* on the LF to eliminate any camber-induced chassis side bind (see page 19 for details). There is even a *roll-off attachment that holds Longacre™ turnplates for* setting caster on the fixture. And you can add to your system in the future as your needs change. Get just what you need now, add to it later.

To set up your roll-off system locate the individual levelers for your car and accurately level them (see our laser leveling system on page 22). Clip on the roll-off portion and you're ready to go. By separating these into 2 parts they are much easier to handle. They are less bulky and with the feet removed (pop-out) they store and transport much easier. Plus you have the option to configure a special system to suit your individual needs.

Simple to Order:

1) Billet Scale Pad Levelers PLUS 2) Choice of roll-off - 18" or 30" 3) Optional: Turnplate roll-offs



CNC machined T6 aluminum

• 4 pop-out swivel feet for convenient storage

#72840 for 2-1/2" pads \$1195.00 set of 4

#72842 w. **SideSlider™** in LF - set of 4 \$1349.00 (not shown)



Roll-offs for turnplates - attach to front of levelers with 2 pop-out feet for convenient storage

#72856 \$449.00 set of 2 (turnplates not incl.)



Roll-offs only- quickly attach to Levelers with 2 pop-out feet for convenient storage 18" #72850... \$495.00 set of 4 (above) 30" #72852....\$549.00 set of 4 (below)



SAVED \$95 with Combo Deal:

Billet Scale Pad Levelers and 18" roll-offs #72830 for 2-1/2" pads....\$1595.00 set of 4





Full floor for best pad support and rigidity

NEW DESIGN SCALE SETUP PLATEN

with CNC machined Billet pad levelers (above)

- More compact, quick to set up wheelbase and track are easily adjustable
- 24 swivel adjusting feet for rigidity feet pop out for easy storage and transport
- For low profile 15" pads

#72860\$2295.00

#72865\$2695.00 with **SideSliders™** in LF & LR to relieve any camber-induced lateral bind)

SCALE LASER LEVELER

- Self-leveling laser for accurate, simple operation
- Once scale pads are level this laser projects a wide beam to show you a simulated ground plane (top of scale pads).
 This makes it easy to accurately measure ground clearance of frame, bellhousing, spoiler, oil pan, etc.
- Just like having an expensive setup fixture but easier to use.



 Works best indoors. Bright sunlight may interfere with laser beam visibility

#72976.....**\$298.00**

#72979

4 Laser leveler chassis height replacement tabs......\$29.95



Measures ground clearance easily and accurately.





Comes with silver case.

Self-leveling laser also measures chassis height

Complete setup includes self-leveling Laser, adjustable Laser stand, pad target, and 4 magnetic chassis height tabs



- Low cost way to roll your car off your scales, then back on again
- For 2 1/2" pads on ground #72904.......\$188.90 Set of 4



HANDY SCALE CART

- Convenient storage at the track or in the shop
- Cart holds the control box at just the right height
- Rolls around the shop and pits with ease
- Pads slide in on a steep angle easier to get in and out, won't come out in transit
- Durable powder coated finish

#72304.....\$379.00 (comes assembled - just bolt on handle & wheels - replaces #72305)

ALUMINUM RAMP SYSTEM

- Easier to roll on than 4 ramp systems
- 2 adjustable bridges to connect front and rear scales
- Durable, quick to setup, lightweight and easy to transport

#72544	For Low profile pads	\$649.00
#72548	Extra down ramps for 2 1/2" system: (to make a pass-thru system)	\$149.95/pr

#72546 For 4" tall pads\$749.00

SCALE PAD STORAGE BOXES



- Carpet lined, keeps pads protected
- Heavy duty aluminum frame with scuff-resistant sides
- Could also be used for radios or other delicate equipment

#72292 \$199.95 (for 4 - 15" x 15" low profile pads)

#72280 For 12"x12" kart pads \$185.00





DIGITAL MART CASTER/CAMBER GALGE

- Reads to .10 as high as you need!
- Acculevel[™] readout can be removed and used for other measurements
- Comes with special kart screw-on spindle adapter

#78110 Billet Kart digital caster camber......\$179.95





DIGITAL CASTER/CAMBER GALIGES





ACCULEVEL DIGITAL LEVEL PRO MODEL





- Back light for dark places under car
- Measure suspension and spoiler angles, lots more
 Reads to .10 (1/100) from 0 to 900
- Simple to use, easy to read, accurate Can be quickly field calibrated to maintain accuracy
- HOLD feature for hard-to-get places
- #78311 **AccuLevel**[™] Pro Model digital level......\$119.90



AGGULEVE DIGITAL LEVEL - BASIC MODEL

- Measure suspension and spoiler angles, lots more Reads to .10 (1/100) from 0 to 900
- Simple to use, easy to read, accurate Can be quickly field calibrated to maintain accuracy
- #78310 AccuLevel Basic digital level\$89.95

ALUMINUM A-ARM SPACERS 1

- Won't fall out when setting front end
- Lightweight aluminum 6" bolt centers

#78512 Kit (all 4) \$39.95 #78500......1/16".......\$6.95

#78503 1/8"......\$8.80 #78506 1/4"......\$10.95 #78509 1/2"......\$14.70

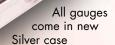
MBER GAUG

CASTER CAMBER GALGES

- Reads camber from +6° to -6° accurate to 1/40
- Caster reads to +12° to 4°
- All vials are individually checked for accuracy and assembled on a precision fixture
- All critical surfaces are CNC machined for accuracy
- New stronger Magnetic adapter dead flat surface for accuracy, won't chip or flake (on #78260)

CASTER/CAMBER GALGES

#78260	with Magnetic Adapter	\$129.95
#78250	Gauge & case only - NO ADAPTER	\$99.95
#78262	GM Factory adapter 3/4" - 20	\$129.95
#78264	Wide 5 adapter 1 13/16" - 16	\$129.95
#78265	Caster & camber gauge with kart adapter 5/8" - 18	\$129.95



HART CAMBER GALIGE

- Specially built for racing karts
- Reads ± 60 camber
- •5/8"-18 screw-on kart adapter
- Metric adapters avail.

#78100 Camber gauge....\$124.95



Includes Silver carrying case



SEPARATE ADAPTERS

#78405	Wide 5 or 5 on 5 Spindle 1-13/16" - 16	\$44.90
#78410	Factory GM 3/4" - 20	\$39.90
#78412	Allison Legacy / Big Ford 13/16" - 20	\$41.90
#78414	Small Ford 3/4"-16 (also used on many road race cars)	\$41.90
#78423	Magnetic Adapter for #78260	\$69.90
#78428	QuickSet TM Dunlop Billet Caster Camber Adapter	\$109.90
#78430	Extended QuickSet TM Dunlop Billet Caster Camber Adapter	\$129.00
#78438	Fine Go-Kart Adapter 5/8" - 18	\$ 45.10
#78439	Go-Kart adapter - (metric) - 14mm x 1.5	\$45.10
#78445	Legend Car - (metric) - 19 millimeters x 1.5	\$45.10
#78449	Caster camber gauge extender (at left)	\$62.95

For deep offset wheels - gets your gauge out where you can read it. Installs between gauge and adapter. 2 piece, rotates easily, extends 6" or more. Use w. any gauge.

Adapters screw onto spindle (except magnetic).

New size metric & other adapters are coming out often. Call for your specific needs if not here.

Also see page 24 for Digital Kart Caster Camber Gauge.

BILLET CASTER/CAMBER GAUGES



CNC MACHINED FROM A SOLID BILLET OF TE ALUMINUM - THEN POLISHED AND BRIGHT-DIP ANODIZED



Includes Silver carrying case

Other colors available soon on special order

Jet Black, Pepsi Blue, Sierra Gold (see our website for dates)



Measures camber to + or - 8°

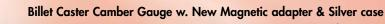
and caster + 12° to - 4°

• Glow-in-the-Dark vials - much easier to read even in good light

CNC machined Billet aluminum - polished, Bright Dip anodized, Laser etched

NEW Super Magnetic adaptor - stronger pull
Uses 8 premium 'Rare Earth' magnets to hold to your hub better, CNC machined after installation of magnets for a dead flat surface and the highest accuracy possible.

• Can measure caster with or without turnplates (still best accuracy if used w. turnplates)



Billet Caster Camber Gauge only - less adapter



'Rare Earth' magnets hold to your hub better, won't crack or break






ALUMINUM TURN PLATES

- Low profile, only 1" tall
- Reads to 1/2° Degrees can be zeroed with the car on
- Free floating in 2 directions eliminates bind
- Can be used on top of scale pads

#79800	Aluminum turn plates, pair)
#79750	Rear spacers, pair	



QuickToe[™]

SETTING TOOL

Here's a different way to set your critical toe-in. A pair of three pointed fixtures mount to the wheels (with magnets) for super accuracy. You can even attach a caster camber gauge to either side. Use tapes included to measure toe directly.

#79630 QuickToe

2 adapters w. magnetic legs, 2 tapes, Silver case. \$298.00

TIRE ROLL OUT FIXTURE

- Check Stagger easily and accurately Clean or groove tires quickly Discover leaks, punctures or tire damage fast
- Convenient design, saves you tons of time and hassle





CHASSIS SETUP CHARTS

- Punched for 3 ring binder
- Packaged 2 pads,
 50 sheets per pad



7 8 9 20 1 2 3 4

Close-up of 50875

POWER TAPES

#50870 1/4" x 10' for stagger Inches only.......\$5.50

#50875 **3/4"** x **10'** for toe-in, wheelbase, etc. Inches & centimeters......\$6.95

DED 3 4 5

Close-up of 50870



- Quickest and simplest way to measure toe-in
- Rest one of these plates against the tire on each side and measure toe directly using the 2 tapes included
- Formed design is rigid for accuracy and stays put against the tire

#79500.....\$**62.95** pair

TOE-IN GALIGE

- A more accurate way to measure toe-in to within 1/32"
- Easily done by one person
 See #79610 Tire Scribe

<u>#79620</u> **\$104.95**

To get a very accurate toe-in measurement, jack up front wheels and scribe a true running line on the face of the tire. Place the gauge in front of the tires and align the pointers with the scribe lines. Then move the gauge to the rear of the tires and align the fixed end with the scribe line. On the other end loosen the thumb screws and move the slider until the pointer aligns with the other line. Now read the exact toe-in on the scale.

Quick, easy, & accurate.

BILLET TIRE SCRIBE

- Use to make a true running line on the face of the tire for toe-in setting
- Use w. #79260 Toe-In Gauge above
- Spring loaded for easy one person use

#79610.....**\$69.95**

NEW TOE-IN BAR ["TOE BAR"]

Similar to our #79620 toe-in gauge above but this new model measures to the outside of the tire. No scribe line needed. Fast & easy. Reads toe to 1/16". Can be done by 1 person. Billet aluminum. Also works on very wide track cars - dirt cars, Corvettes, etc.

#79622....**\$109.95**

Folds up for easy storage

Super simple to use. Slide the rod against the tire, then measure toe to within 1/16".

Small wheels on bar let it slide under the car more easily.



SEE PAGE 28
FOR A WHOLE
NEW WAY TO
MEASURE TOE

QuickToe^{TI}



BILLET ALLMINUM ELECTRONIC COIL SPRING TESTER

- Same super accurate spring tester -billet aluminum
- 0 3000 lbs. by 1 lb.
- Travel to .001"
- 6" to 20" tall springs
- Coil and coil-over springs square end and 'pigtail'
- Includes easy-to-use digital indicator to measure spring travel and a digital load readout

#73505..... \$995.00



Switches easily. 220 charger available also







WIDE RANGE

BILLET ALLMINUM COIL SPRING TESTER

20" LONG STROKE JACK

You can test springs throughout their entire range, from unloaded to full compression coil bind in one setting.

No need to stop in the middle of a test to reset a short stroke jack.

- Check coilover assemblies against the bump stops
- Rate progressive rate springs throughout their entire range
- 3000 lb. capacity by 1 lb. 20" Digital travel indicator to .001"
- Test complete coilover assemblies OR springs only
- Comes with coilover mounts and also adaptors for 5" & 5-1/2" springs

#73507.....**\$1695.00**



Switches easily 220 charger available also

SPRING RUBBERS

- Fine tune your spring rate for the perfect setup
- Make quick adjustments during practice or on pit stops
- Used by virtually all Sprint Cup[™] teams in every race

#61005	Coil Over Spring Rubber Yellow 5	Soft \$36.95
#61010	Coil Over Spring Rubber Clear 10.	\$36.95
#61015	Coil Over Spring Rubber Orange 15	\$36.95
#61040	Coil Over Spring Rubber Red 40	\$36.95
#61050	Coil Over Spring Rubber Blue 50.	\$36.95
#61070	Coil Over Spring Rubber Black 70	Hard \$36.95
#61140	5/5.5" Deep Groove Spring Rubber F	Red Soft \$49.95
#61150	5/5.5" Deep Groove Spring Rubber	Blue Med \$49.95
#61170	5/5.5" Deep Groove Spring Rubber E	Black Hard \$49.95
#61240	5/5.5" Pro Series W/Handles/ Grips F	Red Soft \$59.95
#61250	5/5.5" Pro Series W/Handles/Grips E	Blue Med \$59.95
#61270	5/5.5" Pro Series W/Handles/Grips E	Black Hard \$59.95

LARGE SPACING SPRING RUBBERS



These days, many front running teams are using the new style coil-over springs that have fewer coils and wider spacing, giving more spring travel before you coil bind.

With these new spring rubbers, you can now fill that larger gap between coils to fine tune your

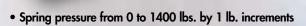
# 61016 - orange - soft	\$36.95
# 61041 - red - medium	\$36.95
# 61051 - blue - hard	\$36.95

DIGITAL ELECTRONIC VALVE SPRING TESTER





Switches easily. 220 charger available also



- Spring travel from 0.000" to 4.000" in .001" increments • 1/10th of 1% accuracy - on both spring pressure and travel
- Positive stop to make repeated spring checks at the same height
- · Check springs with or without retainer
- · Spring travel can be zeroed at any point
- Quick and easy to use Runs on battery or 110 volt

73511 Digital electronic valve spring tester.....\$995.00 #73512 Digital electronic valve spring tester. to 600 lbs by .1 lb......\$1049.00



STAGGER GAUGES WITH ROLLER (VE





Roller

Works even better than flat tabs



- Roller on one end makes measurements easier
- 3/8" thick T6 billet aluminum **arms** for rigidity and more accurate readings



#50846 with Roller..\$89.95

#50840 w/o roller......\$**64.95** (this model has 2 flat arms - see below)

Both models use special tight tolerance aluminum tubes for more accurate readings.

MUNIMU. STAGGER GALIGES

ABOVE AND BELOW


CHECK YOUR STAGGER QUICKLY AND ACCURATELY ON OR OFF THE CAR



Both have Dual scales on 2 sides. Easy to read with tires on the car or flat on the ground.

- Extra rigid ends
- Billet aluminum
- 62" to 115"
- Tight tolerance square tube design for accurate results
- Scale on two sides see left easy to read with tires on the car or flat on the ground.

#50840.....**\$64.95**



This simplified design uses a single precision dial indicator to tell you directly the exact amount of bump steer within .001".

No need to subtract one dial reading from another - no chance for error.

- Most accurate, easiest and quickest way to measure your critical bump steer
- NEW extended height design check bump steer at ride height or on stands
- Includes wheel plate with mounting holes for most 5 bolt patterns (4-1/2 to 5") and most wide 5 (can be modified for other wheel patterns if needed), adjustable stand and precision dial indicator

5 bolt/wide 5 wheel plate \$214.90

#79050 wth blank plate\$209.90 #79100 with special Legend car plate.....\$209.90

#79120 Wilwood® Starlite® snap-in style......\$235.00

Retrofit kit to Wilwood® Starlite® hubs \$42.95 (not shown - included with #79120, to convert earliegauges for Wilwood hubs)

79120 \$235.00



DIGITAL BUMP STEER GAUGE

- Similar to #79000 above, but with precision Digital readout
- Easier to use just push Zero, move suspension, read bump directly to .001"
- Incl. plate see above

#79150\$259.00



<u>ULTIMATE</u> TIRE PRESSURE GAUGE

FOR TOP PROFESSIONALS AND ANY SERIOUS RACE TEAMS

- Accurate to .1%, reads in .1 psi units on large graphic display
- Stores all 4 tire pressures on the display
- Back light for nite use
 Swivel angle chuck and HiFlex hose
- 3 high volume bleed-off buttons for fast setting on pit stops

You can even connect a Longacre tire probe to use this gauge as a pyrometer.

It has internal circuitry that measures temps and stores all 12 temps on the display - so you don't need to write them down as you go.

#50365......**\$324.90**



UNIVERSAL AIR TOOL DUICK DISCONNECT

- Connects to all 3 common fittings
- No more switching fittings to use that new or borrowed tool



#36013 pair......\$9.95

Works with all these of these popular disconnects (not incl.)

REPLACEMENT LENSES FOR TIRE GAUGES

2".....\$4.45 #50497 #50498 2.5".....\$4.45




COMPACT VALVE CORE TOOL

- · Aluminum body, steel tip
- Put on your key chain, for quick access

4 WAY VALVE CORE REPAIR TOOL

- R & R valve cores





TIRE GAUGE CHUCKS

- One piece swivel fitting for leak-free use
- "Ball" chuck (usually needed for karts)
- "Bullet" or angled style chuck both for 1/4" hose

#50496 Angle chuck......\$8.95 #50494 Ball chuck......\$8.95





Comes

with Silver case



TIRE MARKING PEN

- Makes a finer line, easy to read
- Mark tire sizes, pressures, etc.
- Silver paint won't come off from heat

#50882 **.....\$7.25**

#50883 box of 12 bulk





MARKING STICK Writes reliably on any surface, even cold #50880.....**\$3.95**

#50881 box of 12 bulk





VALVE CORE STEM TOOL

• Includes 3 spare cores

\$17.95 #50270.....

A TOTALLY NEW KIND OF TIRE PRESSURE GAUGE

US Pat. #6,983,209



SETTING THE MOST ACCURATE TIRE PRESSURES

If tire pressures are critical to your car's performance - closer than +/- 1 psi - then you really need what this gauge can do for you. Pressures must be set in the pits but the tires sitting there can easily vary by as much as 20°. You are setting on-track hot pressures by guessing (lots of experience here) at the starting cold pressure. If you want the tire to grow to 38 psi on the track you set it in the pits at say 28 psi. Sounds reasonable. You have been doing it for years.

TEMPERATURE 6 COMPENSATING TIRE PRESSURE GAUGE

- Corrects tire pressures back to a standard temperature
- Displays what the pressure would be if the tire was actually at this temperature
- Will also function as a traditional tire pressure gauge showing actual pressures - all 4 stored on display
- And it will serve as a precision tire pyrometer, displaying all 12 tire temps at the same time

#50370 With angle chuck.....\$398.90

#50365 gauge & case only.....\$324.90 (less probe - for tire pressure only)

 Back lite for night use

Accurate to .1 psi

 Silver case and adjustable tip tire probe inc. But what was the *temperature* in the pits? If it was 80° (like it usually is) you are OK. But what if one or two had been in the sun and had crept up to 90°? For every 10° temp change there is a .8 psi change. So instead of 28 psi (at 90°) you effectively set it at 27.2 psi (what it would have been at 80° rather than 90°).

Would this make a difference? If not turn the page and look at our other gauges. If it would, (NASCARTM 'Cup teams fret about .2 - .3 psi.) you really need to set all starting pressures at the same temperature, week in and week out. This way the on-track pressures will be the same. But how do you do that?!? You will have great difficulty controlling the temperatures (impossible really). And yet you need to.

A better way is to correct the pressures to what they would have been had you been able to keep the tires at a constant temperature. You could use a pyrometer to measure the tire's temp, then use a calculator to compute what the pressure should be at that temp rather than just putting in 28 psi. Slow and cumbersome to say the least.

But you don't have to do that. This "TEMPERATURE DIMPENSATING TREFFRESSUREGALIGE" will doit for you. It can take the temperature of the tire using a traditional tire temp probe, instantly calculate the correction back to a standard temperature, and show the pressure you should be putting in the tire. It may not be the actual pressure at that moment. But it will be the correct pressure when it counts, on the track.

Here's how it works. Insert the tire probe in the side of the gauge as shown. Measure the temperature the usual way - in the tread area. Push the Mode button to get to Temp Compensation. While in this Mode the pressures will be compensated and corrected back to a standard temperature (80°F). Push Mode again to go to tire temps or back to traditional tire pressures.



Shown w. tire temp probe

PYROMETER MODE: Ultra fast response PLUS it displays all 12 temps so you don't need to write them down as you go .



COMPENSATED PRESSURE MODE: Displays what pressures would be at the standard temperature (80°F)



TRADITIONAL TIRE PRESSURE MODE: Displays actual tire pressures





DIGITAL SHOCK INFLATORS

00.0

NEW - 300 psi Digital gauge, easily reads to .5 psi

EXCLUSIVE: Controlled flow inlet and bleed valves makes precision shock settings much easier

 Special chuck prevents pressure loss and inaccurate settings

 Extra long hose makes filling shocks on car a snap

Fill and bleed quickly and accurately

• Connect directly to nitrogen line - no air contamination

0-300 psi\$164.90 #50473

Includes Silver carrying case



Easy to read,

quick & easy

controlled flow

to use with

valves.

BASIC DIAL MODEL

 Compact, dial gauge reads to 300 psi by 5 psi, easy to use

#50493 Basic Shock Inflator \$89.95



- Reads to 300 psi by .5 psi units
 Quick & accurate settings guaranteed
- Special chuck prevents pressure loss and inaccurate settings

#50483 Digital Shock Inflator.......\$136.90

PORTABLE ULTRA LIGHTWEIGHT POLISHED AIR TANK

W. DR W/D FILLER TIRE GALIGE JICKER THAN DRAGGING IR HOSE AROUND THE CAR!

EXELUSIVE!

SPECIAL INLET VALVE FILLS TANK IN LESS

SECONDS (w. adequate air supply)

FILLING WITH A TIRE CHUCK LIKE MOST TANKS CAN TAKE MINUTES OF PRECIOUS PRACTICE TIME!

- Saves time in the pits or on the grid
 Tank tops off 4 tires
- Incudes Quick Fill Tire Gauge (Digital or Dial type) OR tanks only
- All tanks include a Universal Air Quick-Change coupler see page 32

#50313 0-60 psi Air tank with Dial type Quick Fill Tire Gauge & ANGLE chuck.....\$199.90

#50310 0-60 psi Air tank with DIGITAL Quick Fill Gauge & ANGLE chuck..........\$234.90

#50316 Tank only (with Special Inlet Valve)\$129.90

For filler gauges only... see page 35



much faster

DIGITAL TIRE GAUGES WITH BACK LIGHTS!

Easy to read & super accurate.

- Battery indicator on display
 - Auto Off feature to save battery -can be adjusted by user
 - Can even be field calibrated if needed



MOST AVAILABLE WITH 2 STYLES OF CHUCKS BALL DR



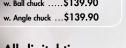
\$132.90



2 bleed buttons for faster adjustment at low pressures

DUAL BLEED BUTTONS

#50349 #50353 w. Ball chuck\$139.90





All digital tire gauges come with Silver case. (on this page)

> 0-4 bar reads metric Cutouts to store #50360 w. Ball chuck your durometer & tread depth \$132.90

ASPHALT 0-60 PSI Easy to read - to .1 psi #50355 w. Ball chuck \$132.90 #50356 w. Angle chuck \$132.90

FILL METRIC DIGITAL GALIGE DIGITAL DIGITA TIRE GALIGE 0-60



Connect to air line, fill & bleed with one gauge, reads to .1 psi DUICK #50387 w. Ball chuck \$162.90 \$162.90 #50388 w. Angle chuck Comes with Silver case. Case even has slots to store

your durometer & tread depth gauge

0-125

For the hauler or trailer

Reads - to .5 psi

(others on this page read to .1 psi)

#50358 with Angle chuck

PSI

TOP OF THE LINE TIRE GAUGES

LIQUID FILLED TIRE GAUGES

AT LAST...

A LIQUID FILLED TIRE GAUGE

THAT WORKS RIGHT!



Liquid filled gauges have many advantages. But they can change readings by as much as 2-3 psi if the temperature changes . .

All pressure gauges - liquid filled and regular - need to be vented to the outside to read accurately. If not vented they will build up pressure inside as the surrounding temperature changes which will affect the accuracy - by as much as 2 - 3 psi.

But if a liquid filled gauge is vented it will leak on your hands and in your tool box. Some manufacturers aren't aware of this and don't vent their gauges. You then have to deal with the variation in accuracy.

Now from **Longacre** comes the simple answer to this problem. We have installed a specially designed pressure equalizer knob on the top of each gauge. Before you use the gauge just loosen this knob. Instantly any temperature-caused pressure difference will be eliminated and you will be guaranteed the most accurate readings possible.

- 2-1/2" Deluxe gauge w. bumper HOLDS PRESSURE UNTIL RELEASED
- Glow-in-the-Dark dial face 17" hose with swivel chuck

#50403 0-60 psi ball chuck......\$49.95 #50413 0-60 psi ANGLE chuck......\$49.95

#50423 0-30 psi ball chuck......\$49.95

#50433 0-30 psi ANGLE chuck.......\$49.95

For 2012,15 psi gauges come with Dual Bleed buttons for faster setting

PRO

#50435 **0-15** psi Dual Bleed ball chuck . . \$52.95

#50437 0-15 psi Dual Bleed ANGLE chuck .\$52.95





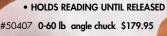


BALL

QUICK FILL TIRE GALIGE

- Connect your air line, press the lever and fill your tires TWICE AS FAST
- Features a bleed button for excess pressure and a large accurate Glow-in-the-Dark gauge face
- Use this MUST HAVE tool as your regular tire gauge

Each with Ball chuck	\$72.90
#50406	0-60 psi
#50426	0-30 psi
#50456	0-15 psi
Each with ANGLE chuck	\$73.90
Each with ANGLE chuck #50408	
	0-60 psi



 Gauge bumper • Button air release Swivel angle chuck

of the Pros!

1/2 % accuracy



Includes Silver carrying case

DIGITAL QUICK FILL TIRE GALIGE

(See page 35 for digital gauge details)

#50388 with ANGLE chuck \$162.90







TIRE PRESSURE GAUGES

 Huge 3-1/2" Glow-in-the-Dark face for high accuracy and the easiest readability

High flow release button, one piece swivel chuck



- Internal gauge damper for more consistent, accurate reading
- Ultra flexible 17" hose
- Comes with Silver case

#50463 0-15 by 1/4 lb Dual Bleed ANGLE chuck\$82.50

#50455 0-15 by 1/4 lb
Dual Bleed BALL chuck\$82.50

For 2012, 15 psi gauges come with Dual Bleed buttons for faster setting

#50404 0-60 by 1 lb. BALL chuck.. \$79.50 #50414 0-60 by 1 lb. ANGLE chuck \$79.50

#50424 0-30 by 1/2 lb BALL chuck \$79.50 #50434 0-30 by 1/2 lb ANGLE chuck\$79.50

All chucks are 1 piece for leak-free service.



Includes Silver case



DELUXE TIRE PRESSURE GAUGES

- 2-1/2" Glow-in-the-Dark face for easy readability
- High flow release button and one piece swivel chuck

HOLDS PRESSURE UNTIL RELEASED

- Internal gauge damper for more accurate readings and longer life
- Ultra flexible 17" hose

#50402 #50412	0-60 by 1 lb. BALL chuck
#50422	0-30 by 1/2 lb. BALL chuck \$44.95
#50432	0-30 by 1/2 lb. ANGLE chuck \$45.95
#50452	0-15 by 1/4 lb. BALL chuck \$44.95
#50442	0-15 by 1/4 lb. ANGLE chuck \$45.95
#50475	Metric 0-4 bar BALL chuck \$49.95
#50360	Metric 0-4 bar Digital\$132.90
#50482 #50492	0-100 ANGLE chuck

All chucks are 1 piece for leak-free service. For digital tire gauges, see page 35



STANDARD TIRE GAUGES

- Air pressure release button
- Internal gauge damper for more accurate readings and longer life
- 2" dial face. Ultra flexible 14" hose

Do not hold pressure



GLOW-IN-THE-DARK MODELS

 WHITE FACE
[NON GLOW-IN-THE-DARK]

#50400 0-60 by 1 lb. ball chuck \$25.50 #50420 0-30 by 1/2 lb. ball chuck \$25.50 #50450 0-15 by 1/4 lb. ball chuck \$25.50



HEEP YOUR TIRE PRESSURE CONSTANT WITH TIRELIEFS™

PRO-TEAM TIRELIEFS MIT

 Kit includes: 6 TIRELIEF[™] valves, 12 wheel adapters, setting tool, inflation adapter and carrying case

#50100.....\$259.90

N□TE: TIRELIEFS[™] are designed ONLY to relieve normal tire pressure build-up ON THE TRACK. They should not be used as a safety device.

INFLATION ADAPTER

- Use to air up tires when a quick change adapter is installed in the valve stem hole
- Saves drilling a hole in the rim

#50220.....**\$11.50**









DUICH CHANGE ADAPTER

- Makes quick work of changing or resetting **TIRELIEF**
- Unscrew and remove the TIRELIEFTM
 valve from the rim without <u>losing air</u>
 <u>pressure</u>
- · Aircraft alloy aluminum, low profile
- Installs in 5/8" hole in rim use factory valve stem hole or drill a new one

#50240 Set of 4.....\$44.95



TIRELIEF TOOL

- Lets you set your TIRELIEF[™] valves before you install them in the rims
- Uses compressed air to accurately simulate tire pressure

#50290 0-60 psi...... \$44.95

VALVE CORE STEM TOOL





Durable aluminum with stainless steel tip

Includes 3 spare cores

#50270.....**\$17.95**

HI TEMP SILICON VALVE STEMDE GROMMETS





High temp 400° grommets

#50301 Not for use with 50265.......\$6.50 #50008 Replacement **TIRELIEF**TM

"O" rings & quad seals
Set of 4 \$10.95



TIRELIEFSTM TIRE PRESSURE RELIEF VALVES

- Relieves tire pressure build-up as you race - automatically
- 3-40 psi range
- 100 mesh inlet filter to keep dirt inside tire from plugging **TIRELIEF**™
- Lightweight aluminum only 9 grams – won't affect wheel balance.
- To install drill & tap a 1/8" NPT thread in rim

#50000 Set of 4.....\$69.95



LOW PROFILE VALVE STEMS

• High temp grommets, low profile

#50265 (Brass) Set of 4 \$16.50

TRACK YOUR TIRES WITH PRECISION

Tire hardness has a huge affect on your car's performance. A tire too hard won't bite and a tire too soft may wear quickly or even ball up. Also tire hardness changes during its life cycle. To run your best you must keep track of all your tire's hardnesses. This easy-to-use tool will help you do just that - quickly, accurately & easily.

DIGITAL DUROMETER

NEW Digital Readout (0-100 Shore 'A' scale)

- Straight edge on base to 'rock' durometer for more consistant results
- Non-slip coating for better grip
 Accurate, easy to use

^{\$}99.⁹⁵

Combination Digital durometer and tread depth gauge (dial type) #50557..... *114.**

Comes with Silver case









DUROMETER

Racing tire hardness tester

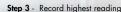
• Reads from 0-100 points

#50542**\$65.95**

Comes with Silver case #50540 Durometer with pouch......\$61.95

Step 1 - Rock forward >











HERE'S THE WAY TO GET MORE ACCURATE READINGS:

For the most consistent results

rock the durometer - dial type or Digital - from angled back (Step 1 left) past straight up (Step 2) to angled forward (Step 3). The gauge will move up to the highest (true) reading, then back down. Record the highest reading reached. The durometer must have a rectangular base or straight edge to do this properly. If you just push straight down you may get inconsistent or inaccurate results.



DIAL TREAD DEPTH GAUGE

- Reads in 1/32", accurate to 1/128" (less than .010")
- · Easy to read and use
- With Silver case (or pouch)

#50562.....**\$23.95**

#50560 with pouch.....\$21.95

DUROMETER & TREAD DEPTH GAUGE SET

Includes Silver case

#50555.....**\$82.50**

DIGITAL DUROMETER & TREAD DEPTH GAUGE SET

- Includes Silver case
- #50547 and #50562 above

#50557.....\$114.95



PRO DIGITAL TREAD DEPTH GALIGE

- The ultimate in digital accuracy, reads to .001
- Quick and easy to use
- Precision Billet aluminum base

• Can be easily field calibrated

#50565...\$219.00







DISPLAYS ALL 12 TEMI

DELUXE MEMORY TIRE PYROMETER

EASY TO USE!

- Makes taking temps an easy one person job Memory stores 10 complete sets of temps with easy recall
- TIRE TEMPERATURE AVERAGING Advanced electronics stabilize readings for consistent results
- Takes temps in any order Built-in night light Low battery indicator
- Includes carrying case and NEW adjustable tire probe
- Plus built-in 4 car stopwatch w. 75 lap memory (also see "Interval Timing" below right)



US Patent #5,743,645

INC. ADJUSTABLE TIP TIRE PROBE

#50690 Memory tire pyrometer (w. adjustable probe).....\$398.90 #50691 Metric ° C\$398.90

INTERVAL

Comes with Silver case.

ONE VALUABLE STEP BEYOND BASIC LAP TIMES

In addition to our 4 car built-in stopwatch function you can now get overall lap times plus 3 different segments within that lap. Check corner exit times, straightaway times, or individual corner times - any partial lap segment time you want. Learn where you are fast and where your competition is catching you.

ADJUSTABLE TIRE PYROMETER PROBE

- Adjust the probe depth to your preference or type of tire
- Works with any current or recent **Longacre** pyrometer
- 5000 max temp.

#50750.....**\$104.90**



STANDARD TIRE PROBE (not shown)

#50730.....\$68.95

#50740 BRAKE/SURFACE PROBE ... \$98.95 (not shown)

snown

COLOR TIRE TEMP CHARTS

See page 44



STANDARD MEMORY PYROMETER

- DISPLAYS 12 TEMPS AT ONCE
- 10 set memory
- Includes coiled cord probe and silver case

#50682 \$339.90


#50683 Metric O C \$339.90



CORDLESS PIT IMPACT GUN (See facing page for details)

68604 Gun, 2 batteries, Fast charger, case







CORDLESS PIT IMPACT GUN SOCKETS



12" LONG LUG NUT SOCKET - FOR DEEP WHEELS

• Impact grade

• 6 point design is easier on lug nuts

Spring pops out lug nuts

#68528 Extended impact socket\$46.95

LUG NUT SOCKETS - IMPACT GRADE

• Tough impact sockets designed to instantly kick out the lug nuts on ultra fast pit stops

• #68525 & 68526 are CNC machined from SAE 4340 alloy billet & double heat treated for severe service

#68526 Deep impact socket......\$58.95

#68525 Short impact socket\$53.95

#68524 6 point deep impact socket\$14.75

(designed for regular use in pits, spring pops out nuts)





Spring pops out lug nuts

PER SCHROEDER PHOTO COURTESY GRASSROOTS MOTORSPORTS

BMoo #68525



marasa



STOPWATCH CLIPBOARDS

- Lightweight aluminum, won't break like plastic can
- Powder coat finish with edge protectors
- Rubber feet prevent sliding and protect car's finish
- Professional color lap charts included with practice times on back

CLIPBOARDS WITH Robic™ SC 554 WATCHES

These watches clock every lap, show averaeg MPH, 30 lap dual memory

1 WATCH CLIPBOARD

#22317 With **Robic[™] SC 554**.....\$77.95

2 WATCH CLIPBOARD

#22318 With **Robic[™] SC 554**.....\$119.95

3 WATCH CLIPBOARD

#22350 With **Robic[™] SC 554**.....\$174.95

CLIPBOARDS WITH Robic™ SC 848 WATCHES

These deluxe watches clock every lap, show avergage MPH, have a 300 lap memory, a backlit 3 line display, and show total run time

1 WATCH CLIPBOARD

#22328.....\$106.95

2 WATCH CLIPBOARD

#22330.....**\$176.95**

3 WATCH CLIPBOARD

#22352.....**\$239.95**

WATCH ECONOMY CLIPBOARD WITH Robic™ SC 505 WATCHES

• Times every lap, counts laps, has 5 lap memory

#22324 With **Robic[™] SC 505**.....\$106.95

E CAR CLIPBOARD W. Longacre MEMORY STOPWATCH (at left)

- Lap counter
 Crisp one-button action
 30 lap memory
- Lightweight aluminum board w. edge guards and feet

CLIPBOARD ONLY

Without watches

#22314 For "W" series Robic™ watches......\$37.95



PADDED STORAGE POUCH

- Black vinyl outsidfe, foam padding inside
- Keeps clipboard and stopwatches clean and safe a good investment

#22390.....\$**21.95**

LAP TIMES/CHASSIS SHEETS

- Lap times, practice times on back
- Chassis setup sheets, tire temps on back

NEW - Completely redesigned

IN-CAR LAP TIMER

Drivers — see your lap times as they happen. Crew chiefs - get accurate times.


Try different lines to instantly find the fastest way around.

Eliminate any "thumb error" - get times you can count on.

Try different lines to instantly find the fastest way around.

Red LED indicates fastest lap





Transmitte Batteries

included

- 200 Lap Memory with easy recall
 Lap count shown on display
- Standard transmitter range 100-120 feet Backlight for night use is standard
- Displays difference between current lap and last lap AND current lap and fastest lap
- Red LED flashes when current lap time is the fastest
- Display runs on internal battery. Timing is not connected to the car's electronics to avoid "noise." (Backlight uses car's power for illumination only.)

21710 Complete System \$289.90

21712 Display & receiver (less Transmitter)..... ...\$192.90

21716 Transmitter only\$122.95

21720 Jumper to use 12V external battery



Longacre™ MEMORY STOPWATCH

- Lap counter Crisp one-button action
- 30 lap memory
- Comes with Silver case

#22163.....\$34.90 #22161 w/o case....\$29.95





Robic[™] SC 554

- Clocks every lap
- Computes avg. MPH
- Counts laps to 999
- 30 lap memory

#22170 **\$42.95**

Robic™ SC 848

- 300 lap memory Backlight display
- Calculates average MPH
- Counts laps to 999
- Shows total run time 3 line display

#22175......\$65.95



Robic™ SC 505

- Time every lap plus automatic lap count
- 5 Memory recall
- One button action for simple timing #22168......**\$31.95**





GENUINE CARBON FIBER PANELS AND MORE

Accutech Sportsman duality built racing gauges



THE GAUGES:

- New cleaner dial face, new bezel
- Lightweight METAL CASES and brackets
- Quality built with solid brass CNC machined gears
- Viscous dampened pointers for steady readings
- Sealed front lens to keep out dirt and moisture

THE PANELS:

- · Genuine CARBON FIBER for lightweight, stiffness and good looks
- · Heavily insulated wiring with soldered and heat shrink terminal ends
- All warning lights and senders included
- Stainless steel mounting fasteners and self-locking nuts



AccuTech® is a registered trademark of Accutech Racing Products Co. and is not affiliated with any other gauge manufacturer.

#44422	2 gauge OP, WT	\$154.90
	3 gauge OP, WT, OT	
	3 gauge OP, WT, FP	
	4 gauge OP, WT, OT, FP	







- CNC machined billet aluminum for a different look sleek & modern
- Profile machined for light weight, can be mounted anywhere
- Panels are pre-wired & come with all senders ready to install

#44442	2 gauge OP, WT	\$154.50
#44444	3 gauge OP, WT, OT	\$219.90

"BILLET" PANELS

#44446	3 gauge OP, WT, FP\$219.90
#44448	4 gauge OP, WT, OT, FP\$269.90



Ultra-Lite[™] GAUGE PANELS

#44222 2	Gauge OP, WT	\$234.95
#44224 3	Gauge OP, WT, OT	\$368.95
#442263	Gauge OP, WT FP	\$345.95
#442284	Gauge OP, WT, OT, FP.	\$469.95



Sport Comp

#44302	2 Gauge OP, WT\$199.95		
#44304	3 Gauge OP, WT, OT \$292.95		
#44306	3 Gauge OP, WT FP\$267.95		

#44308 4 Gauge OP, WT, OT, FP\$365.95

BLOCK FITTINGS FOR OP AND FP GAUGES

#45240 1/8" NPT to #4 AN straight OIL PRESSURE BLOCK FITTING . . . \$4.50

#45230 1/8" NPT to #4 AN 90°
OIL PRESSURE BLOCK FITTING . . . \$5.95





STEEL BRAIDED GAUGE LINES

GAUGE PANELS WITH AutoMeter®

GALIGES

• SS braided Teflon lines • Good gauge response

 2500 psi
 Can be removed and replaced over again without breaking or leaking

#45020 **24**" with block fitting \$19.95 #45040 **48**" with block fitting. \$27.95 #45030 **36**" with block fitting. \$24.95 #45050 **60**" with block fitting. \$31.95

AutoMeter® is a registered trademark of Auto Meter Products Company.

AccuTech® is a registered trademark of Accutech Racing Products Co. and is not affiliated with Autometer Products Co.

QUALITY BUILT GAUGES IN SHARP LOOKING PANELS



#44412

திக்கு Sportsman™ GALIGES

• Gauges have CNC machined solid brass gears • Industry standard fittings and connections

• Pre-wired with 'Fat' wiring and soldered heat-shrink terminals • Sharp looking contemporary styling

• Warning lights and all senders are included • 2-5/8" mechanical gauges with back lights

VISCOUS DAMPED POINTERS For steady, accurate readings

NEW DIAL FACE Cleaner, easier to read at speed

NEW BEZEL Focuses your view on the gauge



3 gauge OP, WT, FP (Fuel Press - not shown)\$179.95



MEMORY TACH PANELS AND TACHS

AccuTech

5" TACH

- 0 -10,000 RPM = fast response with easy instant recall
- Light weight all aluminum case with "U" clamp panel mount makes installation easier
- Matches our other AccuTech® gauges
- Can be disassembled for tech inspection

#44385.....\$149.90





Panel mount bracket





TACH
"SHOCK RING"
MOUNTING
BRACKET

• Use if not mounting in panel #44411.....\$14.95



#44452 2 gauge OP, WT Tach\$259.95

#44454 3 gauge OP, WT, OT Tach\$314.95

DASH PANELS WITH TACHS

- Gauges have CNC machined brass gears Industry standard fittings and connections
- Sharp looking contemporary styled aluminum panels
 Warning lights and all senders are included
- Pre-wired with "fat" wiring and soldered heat-shrink terminals
- AccuTech® SPORTSMANTM gauges and tachs.





Pre wired - ready to install Save time and hassle



STEPPER MOTOR & DIGITAL TACHS

"STEPPER MOTOR" MEMORY TACHS

What is this?

"Stepper motor" tachs and gauges use a small electric motor to drive the pointer. It is more precise than the more common 'aircore' instruments whose accuracy can be affected by the windings. Many professional race teams - NASCAR™, etc. - are switching to this style of gauge and tach for the improved accuracy and response.



SMi AccuTech®

4-1/2" Memory tac

• Maximum RPM recall

Just push the Recall button

• High RPM Warning light - 2 stage

First warning can be set for just over your normal maximum RPM, the second stage at the redline. You get a warning of too many revs before you blow an engine. Can also be used as a 2 stage shift light.

LED back light

Back light shows thru the dial face PLUS the pointer is LED illuminated to make this the easiest tach to read - and super sharp looking too.

• Stepper motor precision tach at an affordable price

#44384.....\$189.00

*DL*i" DATA LOGGING 4" STEPPER MOTOR TACH

What is this?

This tach is a huge step beyond basic Memory tachs that simply record the highest RPM. It records the RPM 10 times/second, all the way around the track, to be played back for you in the pits. See all the highs, the lows, and everything in between for multiple laps, the entire race if you want. You can see what the RPM was at any point on the track - the middle of the corner, the exit, halfway down the back straight, etc. See if you lost traction (RPM spikes slightly) or if the motor was falling off at high RPM (rate of climb slows). And when you just need a traditional Memory tach it does that too. Stepper Motor design gives you precision accuracy and reliable performance week after week. This Data Logging Tach is like a movie rather than just a snapshot by a traditional Memory tach.

XIDDO RPM

STEPPER MOTORS

AccuTech $^\circ$ Stepper Motor Data Logging $\mathcal{D}\mathcal{L}$ i $^\circ$ tach

- Records RPM all around the track. Replay in the pits.
- Records & stores up to a full hour, in multiple session
- Easy playback at real time speed, 1/3 speed (to spot rapid changes in RPM), or double speed (to watch a full lap quickly)
- You can even pause and back up to see something over again
- In replay mode the digital timer lets you track when & where the RPM was recorded on the track
- This tach is compact and liteweight. Numbers are LED back lighted & the pointer is illuminated. Digital display shows max RPM
- Will work on most non-magneto ignition systems 4, 6, or 8 cylinder Easy to use and recall
- Tach does a "presentation" self test at turn-on. It goes thru a full pointer sweep and turns on all LEDs.

#44390.....\$**298.00**



Includes mounting bracket - also helps protect tach from damage

- State-of-the-art electronics give you accuracy to within 10 RPM
- Ultra light weight only about 1 1/2 ozs Fast response, Easy recall
- High RPM warning light helps prevent accidental over reving of expensive motors
- Tach function is self-powered (battery lasts 300+ hours), Optional: connect to car for back light



Additional Handy Functions

- A 2 stage High RPM warning light helps prevent overreving expensive motors.
 Set one just above normal max RPM, the second at the redline. Can also be used as a 2 stage shift light.
- 6 LEDs on the left side can be set to indicate **pit road speed** limit. Set at the RPM you want. The first one comes on 500 RPM lower, the second at 400 RPM lower, etc., until all 6 are on. This gives you more of a warning than just 1 or 2 setpoints. This can also be used as a **sequential shift light**



SO (EW) AccuTech STEPPER MOTOR GALGES

The next generation in instrumentation.



5 - 10 11 2 - 13 12 13 13 14 15 15



190 ee0 250 | 190 ee0 | 19



#46540 **OP** 0 -100 psi...\$109.90 #46535 **FP 0 - 15 psi...\$109.90**

FP 0 -100 psi ..\$109.90

#46545 WT 100°- 280°...\$89.95

#46548

WT 100°- 340° ..\$89.95

#46553

OT 100°- 340°...\$89.95

#46550 **OT** 100°- 280° ...\$89.95 #46555 Volt 8 -18 V...\$89.95

'STEPPER MOTOR' RACING GAUGES

Stepper motor gauges use a small electronic motor that only turns in tiny fractions of a rotation to drive the pointer. It is electronically controlled and is much more precise than the traditional mechanical instruments whose accuracy can be affected by many factors. Many professional race teams - NASCAR™, etc. - are switching to this style of gauge for the improved accuracy (see the in-car cameras).

Built-in Warning Lights - Ultra Bright 2 stage LED - 2 setpoints are easily adjusted to your needs (critical oil press has 3 setpoints). For example set water temp for just above normal running temp (if you run 215" set it at 230"). Above that the LED comes on to let you know the motor is starting to

get warm. Set the second one at the max temp your engine can tolerate (say 250°). At this point the LED flashes to attract your attention, possibly saving motor damage.

Since oil pressure is so critical it has 3 set points. You can set the first just below normal running pressure (say normal is 60 psi set it at 50 psi - no damage there). At this point the LED comes on. Set the second at 35 psi. The LED flashes - you need to know here, possible damage. Set the third at 20 psi. Engine damage is likely here. At this third setpoint the LED continues to flash PLUS the gauge backlight changes color and starts to flash. It's hard to miss this - day or night. It alllows you to get the engine shut down before it blows up, saving you \$\$\$.

- Gauges are 2-5/8" and have a molded polycarbonate/ABS case (virtually unbreakable)
- An electronic sensor (inc.) is installed on the motor to drive the gauge - no oil or fuel in the driver's compartment for safety.
- Thru-the-dial LED backlites and an illuminated pointer make these easy to read at any speed.
- "Presentation" at turn-on Gauges go thru a self test. Pointers swing full scale and all LEDs come on
- Quick & simple to install. Connect power to one gauge and 'daisy chain' the others to it (wiring included). Connect the sensor wire and you're done.



#46510 Oil Pressure 0-100 psi...\$32.90



#46505 Fuel Pressure 0-15 psi...\$33.90



#46515 Water Temp. 100°-280°...\$46.90



#46520 Oil Temp. 100°-340°...\$46.90

All AccuTech® Sportsman™ mechanical gauges have SOLID BRASS ENE MACHINED GEARS





- Viscous damped pointers for steady readings
- Gauges come complete with back lights, temp manifold fittings and brackets





See page 56 for weatherproof panels

WEATHER RESISTANT GALIGES (EW)

These **AccuTech®** gauges are sealed with a tough polymer coating to keep out dirt, dust, and moisture that can make your gauges read inaccurately.

#46508 **FP** gauge 0-15 psi......\$49.95

#46518 WT gauge 100°-280°.....\$62.95

#46513 OP gauge 0-100 psi......\$49.95 #46523 OT gauge 100°-340°.....\$62.95

AccuTech is a registered trademark of Accutech Racing Products Co. and is not affiliated with AutoMeter® Products Co. or any other gauge company.





MANIFOLD FITTINGS FOR MECH. TEMP GAUGES

For **AccuTech** TM and most other major brands of temp gauges - water & oil

MANIFOLD FITTINGS FOR #46150 1/2" NPT manif. fitting.......\$8.95 [most common]

#46160 3/8" NPT manif. fitting.....\$8.95

#46181 1/4" NPT manif. fitting......\$9.95

STEPPER MOTOR GAUGES IN MODULAR PANELS

BUILD YOUR OWN PANEL - the way you want it

Here's a different way that gives you flexibility in laying out your gauges. These individual 'modular' panels can be arranged any way you like and are easily connected by just plugging in the wiring included. The panels are liteweight molded ABS with a carbon fiber pattern and really look great. Build your custom panel w. any combination of gauges, as many as you need, with or without a tach.



FP 0 - 15 psi...\$119.90



OP 0-100 psi..\$119.90



#44595 **WT** 100°- 280°...\$99.95



#44598 OT 100°- 340°...\$99.95



Volt -18 Volts...\$99.95



FP 0-100 psi \$119.90 WT 100°-340° \$99.95 OT 100°-280°...\$99.95



#44590 Stepper Motor Tach 4-1/2"...\$199.90



#44591

Data Logging Stepper Motor Tach 3 3/4"...\$309.90

PRE-ASSEMBLED AND WIRED PANELS in popular configuations, ready to install



#44512 - 2 ga. panel OP/WT 280° ...\$219.90



#44516 - 3 ga. panel OP/WT 280°/FP -15 psi \$339.90



#44514 - 3 ga. panel OP/WT 280°/OT - 340° \$319.90



#44518 - 4 ga. panel OP/WT - 280°/OT - 340° /FP -15 psi ...\$439.90



#44522 2 ga. panel OP/WT - 280° with Tach ...\$409.90

PRE-ASSEMBLED TACH PANELS Ready to install

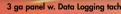


#44526 3 ga. panel OP/WT - 280°/FP -15 psi w. Tach ...\$529.90 #44524 3 ga. panel OP/WT - 280°/OT - 340° with Tach ...\$509.90 (Not shown)



OTHER POSSIBILITIES Using Modular panels

#44528 4 ga. panel OP/WT - 280°/OT - 340°/FP -15 psi w. Tach... \$599.90





4 ga tach panel w. tach in middle



There are endless possibilities to custom tailor a unique panel just for your car. Installation is quick and simple. Just let your imagination run free.

BRAKE PRESSURE PANELS & Gauges



MINI BRAKE BALANCE PANEL

LIGUID FILLED

 Panel includes (2) 1-1/2" 1500 psi gauges and fittings with bleeders



QUICK CHECK BRAKE PRESSURE GAUGE

- Check brake pressures at the caliper
- Set Front to Rear bias for best performance
- NEW Model gauges point up for easier reading
- Temporarily install in bleeder valve Not liquid filled

	<u>pair</u> of gauges & case <u>1/4-28</u> <u>single</u> gauge only - less case	\$76.90 \$35.90
#44149	pair of gauges 3/8-24	\$76.90
	single gauge only 3/8-24	\$35.90

#44147 <u>pair</u> of gauges for <u>GM</u> metric \$76.90 #44146 <u>single gauge for <u>GM</u> metric \$35.90</u>





BRAKE BALANCE GAUGE PANEL -FULL SIZE LIQUID FILLED

- See exactly what your balance is
- Panel includes (2) 2 1/2" 1500 psi gauges and fittings with bleeders

#44136.....\$80.90





GAGELITES[™]

ENGINE WARNING LIGHT SYSTEMS

• Kit includes sender, light, wire, terminals

	⊏□М	PLETE KIT	SENDER ON
OIL PRESSI	LRE		
20 psi OP	1/8" NPT	#40000 \$21.90	#43080\$16.90
15-50 psi OP	1/8" NPT	#40100 \$31.95	#43000\$23.95
WATER TEM	PERATUR	E	
230° WT	1/2" NPT	#40150 \$22.95	#43250\$16.50
230° WT	3/8" NPT	#40152 \$23.95	#43252\$18.60
250° WT	1/2" NPT		#43300\$22.95
DIL TEMPE	RATURE		
270° OT	1/2" NPT	#40350 \$27.50	#43350\$19.90
300° OT	3/8" NPT	#40400 \$29.50	#43400 \$19.95
FUEL PRES	SSURE		
2-7 psi adj. FP	1/8" NPT	#40250 \$30.95	#43020\$21.95
4 psi FP	1/8" NPT		#43021\$15.95





WATER PRESSURE WARNING LITE KIT

Light comes on if you have sudden loss of coolant pressure.

 Alerts you to a punctured radiator or burst hose, helps prevents expensive engine damage

#40141.		\$24.95
#43241	sender only	\$18.95





LOW DIL PRESSURE WARNING LITE KIT

FOR CARS WITHOUT BATTERIES

 Includes holder for lightweight 9V battery (not inc.), low oil pressure switch (20 psi), warning lite, heavy duty mag kill switch w. weatherproof switch cover, wire & terminals

#45624	Kit w. weatherproof switch	\$39.95
	(see page 56 for switch details)	



REPLACEMENT LIGHT ASSEMBLIES

NEW BRIGHTER DESIGN SAME AS ON PANELS — (install In 3/4" Hole)

#41801	Clear	\$9.95
	Red	
#41803	Amber	\$9.95
#41804	Green	\$9.95
#41805	Blue	\$9.95

SWITCH	PANEL PILO	T LIGHT	REPLACEMENT
#42300	12V Red		\$8.30



LOW DIL PRESSURE IGNITION OR ELECTRIC FUEL PUMP SHUTOFF SWITCH

- Switch shuts off the ignition or electric fuel pump when oil pressure drops below 12 psi
- Helps prevent engine damage or fire and keeps the motor from starting until the oil pressure is up
- Should be used with momentary bypass switch for starting

#43600	\$26.95
#45462	Momentary bypass switch\$13.50

THESE SWITCH PANELS ALL HAVE SILICONE RUBBER WEATHERPROOF SWITCH COVERS TO KEEP OUT DIRT AND MOISTURE



SWITCH PANEL WITH PILOT LIGHT

- 40 amp ignition switches (at 12 volts)
- Start button with weatherproof cover
- Assembled and wired Soldered and heat shrink connections

#44831.....\$37.90



SWITCH PANEL WITH WEATHERPROOF SWITCH COVERS

• Same as #44831 but with no pilot light

#44801......\$33.90



ACCESSORY SWITCH PANEL

- 4 Heavy Duty 40 amp switches with Weatherproof covers
- Pilot lights for switches Lightweight aluminum panel
- Assembled and wired with high insulation wire
- Soldered and heat shrink connections

#44751.....\$**54.90**





START, IGNITION, ACCESSORY SWITCH PANEL WITH PILOT LIGHTS

- Heavy duty 40 amp ignition switch
- Heavy duty Start button 2 accessory switches
- Pilot lights and weatherproof switch covers

#44881.....\$59.90



HEAVY DUTY 12 GAUGE WIRING HARNESS

 Plugs into all Longacre switch panels

- Color coded wires match Longacre dash panels
- Saves time, hassle and confusion #44930......\$27.90

BOLT-ON SWITCH PANEL MOUNTING BRACKETS

- Mount your switch panel quickly and easily
- Includes 2 brackets
- Uses existing panel holes

#22780 **1-3/4" bar......\$40.90** #22784 **1-1/2" bar......\$40.90**





THESE SWITCH PANELS ALL HAVE AIRCRAFT STYLE FLIP-UP SAFETY EWITCH COVERS

SWITCH PANELS

- High capacity ignition switches 40amp switches (at 12v DC)
- Weatherproof switch boots on Start & Accessory switches
- Pre-wired with high insulation 'Fat' wires and soldered terminals with heat shrink seals
 - Lightweight aluminum panel Plugs into #44930 wiring harness (see facing page)

SEE NEXT PAGE FOR WATERPROOF PANELS





Standard Switch Panel w/o Pilot Light #44601\$38.90

STANDARD PANEL WITH PILOT LIGHT



Standard Switch Panel with Pilot Light #44611......\$42.90



ONE ACCESSORY SWITCH

#44671**\$52.90**

Standard Panel w/o Pilot Light

Standard Panel with Pilot Lights





CARBON FIBER SWITCH PANELS

High capacity 40 amp switches (at 12 volts) with rubber switch boots to seal out
moisture, red safety flip-up switch covers, high insulation wiring with soldered
terminals, SS fasteners with self-lock nuts

#44535 Ignition switch & start button + 2 accessory switches w. pilot lights . \$72.95



#45761 #45785

Manual battery disconnect switchs with a bright red handles

• Easier to find in an emergency Prevents battery drain 175 Amp Continuous Rating, 6-36 volt, 1000 Amps peak

(alternator circuit 20 amps except #45782 at right - 125 amps) 2 term. for cars without alternator (switch only)......\$27.90 #45750 #45761 2 term. for cars without alternator matching panel included\$33.50

#45749 2 term. Push-Pull (switch only).....\$24.95

Shut off entire electrical system in an emergency with a quick 'hit'.



#45780	4 term. for cars with or without alternator - switch only (alternator circuit 20 amps)
#45785	4 term. for cars with or without alternator in matching panel (alternator circuit 20 amps) \$34.50
#45748	Economy Battery Disconnect Switch\$14.95
#45782	4 terminal - Alternator circuit carries 125 amps, battery circuit 175 amps cont\$63.95 (for cars using very high capacity alternators)

BATTERY JUMPER POSTS

Makes it easier to jump start or charge the battery
 Color coded red and black

#45720 Red, positive...... \$15.90 #45740 Black, negative.... \$15.90

SEALED WITH A TOUGH POLYMER COATING

[WEATHERPROOF SWITCH COVERS INC. DN 45423 & 45466.]

The back side of these switches are sealed with a tough, waterproof polymer coating to keep out

dirt, dust, and moisture that

can turn a critical switch into junk and putting you out of a race.





WEATHERPROOF SWITCHES -



#45748

#45423

#45466

#45753 #45788

BATTERY THRU PANEL

- For safely running battery cable thru your firewall
- Prevents shorts

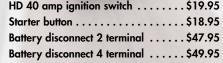
#45700.....**\$11.90**





HD 40 amp ignition switch\$19.	.95
Starter button	.95
Battery disconnect 2 terminal\$47.	.95
Battery disconnect 4 terminal\$49	.95





WEATHERPROOF WITCH PANELS

Low cost insurance - no annual premiums.



Switches are completely sealed with a polymer coating to keep out dust, dirt and moisture that can put you

- Great for dirt cars or anywhere dirt and moisture are present
- 40 amp capacity ignition switches (at 12 volt)
- All terminals are soldered and heat shrink sealed



WEATHERPROOF DASH PANELS WITH SPORTSMAN GALGES



Gauges are sealed with a polymer coating to keep out dust, dirt, and moisture that can ruin a gauge



- Gauges have CNC machined brass gears
- Industry standard fittings and connections
- Pre-wired with 'Fat' wiring and soldered heat-shrink terminals
 - Warning lights and all senders are included

#44672	Ignition, start & 1 accessory switch	\$66.90
#44802	Ignition & start switches	\$44.90

#44432	2 ga.e OP, WT\$154.90
#44434	3 ga. OP, WT, OT\$219.90

#44436	3 ga. OP, WT, FP\$219.90
#44438	4 ga. OP, WT, OT, FP\$298.90

HEAVY DUTY 40 AMP SWITCHES

at 12 volts)

• Silver plated contacts • Solid brass mechanisms • Tough phenolic bodies



IGNITION SWITCH

 With Silicone rubber weatherproof switch cover and 2 terminals

#45420 Switch, cover, terminals. \$10.95

#45430 3 terminal switch \$14.90

#45462 Momentary toggle start. \$13.50



1 SWITCH DOES IT ALL

- **DOWN** is off **MIDDLE** is Ignition On **UP** is momentary start
- Pre-wired with color coded harness and flip-up switch cover

HEAVY DUTY STARTER SOLENDID KIT WITH PIREWALL STARTER BUTTON

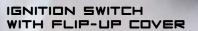
- High capacity extra heavy duty metal cased solenoid, wiring harness, remote starter button
- Remote start button is great for setting valves, etc.

#45800 Complete kit \$40.90

#45900 Solenoid only \$26.90







- Shut off quickly in an emergency like a stuck throttle
- Prevents accidental turn on of ignition

#45470 HD switch, safety cover, terminals\$18.95

REPLACEMENT SWITCH COVERS

#45300 Weatherproof cover \$4.95



#45370 Flip-up safety cover...... \$10.95



 Weatherproof rubber cover and 2 terminals

#45460 Push button\$9.90



Momentary TOGGLE start switch \$13.50

MAGNETO SWITCH

- 2 circuits that kill mag and shut-off accessories
- Weatherproof cover

#45440 Switch and cover\$19.90



WEATHER PACK CONNECTOR



- Wire like the Pro's
 Seals out dirt and water
- Everything you need is included, plus an extra pin just in case

#44914 4 pin...\$10.95 #44911 1 pin....\$6.95 #44919 Weather Pack Replacement M/F Pins & Seals (10 each) . \$8.95 #44912 2 pin....\$7.95 #44916 6 pin...\$12.95

#44913 3 pin....\$8.95 #44920 Cavity Plugs (10) ea..... \$7.45

WEATHER PACK CRIMP TOOL WITH CRIMP DIES

- Use with Weather Pack connector kits
- Ratchet style crimper insures a positive connection
- Fast and easy

#44905 **\$99.95**



EXTRACTION TOOL

#44909 **\$9.95**

pins from Weather Pack

housing

REAR BATTERY CABLE KIT

- Ends are factory soldered and include an extra terminal just in case you need to change the length
- Kit includes high amp battery cable, end terminals, color coded terminal boots to prevent arcing, Firebraid™ insulation, firewall grommet, Adel™ clamps & wire ties
- The longer your battery cables are, the heavier gauge they need to be

#48050 13' 1/0 cable, battery behind diff.......\$84.95



Deluxe CABLE

- Pre-cut cables for entire system
- Includes solenoid and battery disconnect switch
- Ends are factory soldered for quick, simple installation
- Incl. ground cable and all cables from battery to switch
- Starter cable heat protected with Firebraid™

. \$154.95



UNIVERSAL BATTERY TERMINAL

#45680......**\$7.95**



110V FLANGE MOUNT CONNECTION

• Great for dry sump oil heaters #45662 \$25.95

• Wire HD insulation for a safe, clean wiring job

18 GAUGE HEAVY DUTY

25 ft rolls in 5 colors to color code

ELECTRICAL WIRE











#44952	Black	\$5.45
#44054	Orango	\$5.45

HEAVY DUTY GROUND STRAP

• Braided - 14" long - to complete the installation

#48110.....\$14.95



ADELTM LINE CLAMPS

- High temperature neoprene lining, makes a neat and safe installation
- · Keeps lines and wiring where they belong

#47000 #47050	3/16" ID steel brake lines	Pack of 10	
#47100 #47150	5/16" ID #4 AN lines	Pack of 10	
#47200 #47250	9/16" ID fuel line	Pack of 10	
#47300 #47350	13/16" ID #8 AN line	Pack of 10	
#47400 #47450	15/16" ID #10 & 12 lines	Pack of 10 Box of 100	
#47500	1-3/16" ID #16 AN lines	Pack of 10	\$17.50

CAR COVERS -CUSTOM BUILT FOR RACE CARS

RACE CAR COVER

- Heat reflective silver color
- Soft liner won't scratch paint
- Zippered window to get in and out
- Will fit most all Late Model cars All Pro, ASA, and SW Series, etc.
- Moisture resistant
- Eyelets along bottom to secure cover from tampering

#11150......**\$179.95**



DIRT LATE MODEL RACE CAR COVER

longacre*

- Custom designed for Dirt Late Model Race cars with all the same benefits as our race car cover above
- Hood zipper allows engine work without removing cover



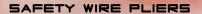
 Custom designed for Open Wheel Modified cars with all the same benefits as our race car cover above

#11154......\$**194.90**



COCKPIT CAR COVER

- Quick & easy to use Keeps windows and cockpit free of rain & dust
- Eyelets along bottom to secure cover Storage bag included
- Soft liner won't scratch windows or paint





- Insures parts stay on your car
- Quickly and neatly twists wire
- A must for all high vibration locations

#22598.....\$31.95



BILLET COIL OVER WRENCH

- Billet aluminum keeps coilovers undamaged
- Replaceable stainless steel pin
- Comfortable handle with rounded edges makes adjustments easy

#22589.....\$39.90





SAFETY WIRE

• .032 stainless steel wire #22599......\$17.95

SPINDLE NUT

- For Wide-5 and tubular 5-on-5
- Billet aluminum, CNC machined
- Fits most spindles 2-3/8" with 1/2" drive

#24007.....**\$29.95**







- Measure suspension and spoiler angles, lots more
 Inc. Silver case
- Reads to .1° (1/10°) from 0 to 90°
- Simple to use, easy to read, accurate Can be quickly field calibrated to maintain accuracy
 Used in our Digital Caster/Camber gauges



Acculevel™

DIGITAL LEVEL PRO MODEL



Comes with Silver case

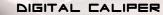




AcculevelTM DIGITAL LEVEL - BASIC MODEL

- Measure suspension and spoiler angles, lots more
 Reads to .1° (1/10°) from 0 to 90°
- Simple to use, easy to read, accurate
 Can be quickly field calibrated to maintain accuracy #78310 **AccuLevel**TM digital level \$89.95





Measure drill bits, bolts, sheet metal & tubing wall thickness, caster camber & bump steer shims, lots more.

- A precision machinist's tool with all sorts of handy uses around the shop
- Reads by .0005", accurate to .001, 0.0 to 6.000"
- Large easy-to-read digital display
 Includes case

#73007.....\$34.95



PLUMB BOB KIT

- Square rear end
- Lots of other uses
- #50820 . \$17.50

PRO STYLE ANGLE FINDER

- Liquid Filled Ball bearing pivot
- Bind free at any angle
- Use for front & rear suspension, driveshafts, many other uses

#50815....\$64.95



SPECIALTY TOOLS



HAND RIVETER

- 1/8" to 3/16" rivets, steel or aluminum
- Easy pull, compact, fits in tight spaces





SWIVEL FITTING

Makes your air tools easier to use - 1/4" NPT (inc. w. rivet gun)

#36012.....**\$6.95**



UNIVERSAL AIR TOOL

- Connects to all 3 commonly used fittings
- No more switching fittings to use that new or borrowed tool

#36013 (pair)......\$**9.95**



Works with all these of these popular disconnects (not incl.)



ENGINE COMPRESSION TESTER

- Easy-to-use 14 mm plug adapter
- Check for bent or leaking valves, bad ring seal, even leaking head gaskets

#73025 **0-300** psi.....\$39.95

BILLET ALUMINUM DIL FILTER CUTTER



Billet anodized aluminum, ball bearings

• CUTS SMALLER FILTERS TOO - from 2 3/8" - 5" in diameter



- Easy-to-use tester checks ring seal, valves, even head gaskets
- Quickly tell from the outside when your engine needs an overhaul

#73010.......\$**101.90**



BILLET REMOTE STARTER BUTTON

 Crank your motor over from the engine compartment

• Cool Billet aluminum

#45795.....\$27.95

VEW DIGITAL AIR DENSITY GALGE



KEEP YOUR MOTOR RUNNING AT ITS PEAK HORSEPOWER

- Accurate electronic Air Density measurement with easy-to-read digital display
 - Shows your baseline so you don't forget.
 - A red LED flashes to let you know if you need to change jets (air density has changed)
 - Also displays current temp and barometric pressure

#50887.....**\$198.00**

Comes w. Silver co

VEW

ANALOG [DIAL TYPE] AIR DENSITY GAUGE

- Larger face, easier to read accurately
- More sensative to small changes
- Comes w. Silver case
- Can be field-calibrated

#50889.....\$124.90 (replaces #50888)





Air density or RAD

(relative air density) is used as a valuable tuning tool to keep your jetting at its optimum.

To use this gauge get a box of spark plugs and work on your jetting, reading the plugs as you

When you get the motor just where you want it, record the air density.

Later - this could be later

today, tomorrow, next week, or next

month - if the air density changes - and it will - you

instantly know how much to rejet to keep that peak

NEW 2012 MODEL with larger 3-1/2" dial





12 POINT HEADER BOLTS

- Compact 12 point head use a 3/8" box wrench to tighten around big tubes
- Grade 9 alloy steel
- 170,000 psi

#35600 SB Chevy\$11.90

MAGNETIC DRAIN PLUGS

- Traps ferrous particles and keeps them from damaging your equipment
- Check often to spot developing problems

#33300 **1/2" - 20 oil pan..... \$6.95**#33320 **3/8" NPT...... \$6.95**



PROTECT YOURSELF AND YOUR CAR WITH INSULATION

ALUMINIZED INSULATION CLOTH

- Easy-to-work with, just cut to shape with scissors
- Good insulation for firewall, floor, tunnel
- Max. ambient temp: 6000 F
- Aluminized on one side to reflect heat, silicone coated on the other

#64150 (58" x 24") \$62.95 (Not around exhaust)



FIREBRAIDTM SLEEVING

- High temp, flexible insulating sleeving
- Silicon coated fiberglass braid keeps headers from burning
- Plug wires, battery cables, insulates fuel and oil lines, will not burn
- Max. ambient temp: 5000 F

#49500	5/16" ID X 36"	\$14.90	Plug wires, steel brake lines
#49520	10' Length	\$39.75	
#49600	3/8" ID X 36"	\$16.30	Special for 8mm plug wire
	10' Length		opecial for clinic plog will
	9/16" ID X 36"		Dattern, and less final lines
	10' Length		Battery cables, fuel lines
	11/16" ID X 36"	-	#6 fuel line, battery cables
#49770	10' Length	\$57.35	
#49800	13/16" ID X 36"	\$23.60	#8 & #10 oil & fuel lines
#49820	10' Length	\$62.95	
#49850	15/16" ID X 36"	\$25.90	#12 oil lines, cooler lines
	10' Length		
	1-1/8" ID X 36"		#16 dry sump oil lines
	10' Length		#10 dry sump oil lines
#47720	TO Length	37 7.20	
#40070	2" ID X 10'	152 00	KART EXHAUST PIPES, other
			RAKI LAHAUSI FIFES, OIHEI
#49950	2" ID X 3'	548.15	

HEADER INSULATION 'TAPE'

- Contains exhaust heat for better velocity, scavenging and more power - plus cooler under hood temps
- 2" x 100' roll is enough for most V8 headers

Max. ambient temp: 1,2500 F

#64850 100' x 2" 1/16" thick.. \$65.50

#64870 50' x 2" 1/16" thick.... \$36.60

#64830 50' x 2" 1/32" thick.... \$36.95

#64880 25' x 2" 1/16" thick.... \$23.95

#64835 10' x 2" 1/32" thick.... \$13.90





STAINLESS STEEL TIES FOR HEADER TAPE, ETC.

- Holds header insulation in place
- Stays tight
- Heat resistant
- Use as a super strong wire tie
- Max. temp: 1,250⁰ F

#4/840 8" (8 fies)	\$13.95
#47843 8" (12 ties)	\$19.70
#47846 8" (24 ties)	\$36.25
#47842 14" (4 ties)	\$9.95
#47845 14" (12 ties)	\$26.65
#47848 14" (24 ties)	\$50.90



SPARK PLUG BOOT INSULATION

Protect you plug wires and boots from header heat

• Flexible, won't burn

#49992 (2) 7.5" \$18.10 #49994 **(8) 7.5" \$69.20** #49996 (2) 12".....\$21.70

#49998 (8) 12"......\$81.95

INSULATING FLOOR MATS

• Specially designed for use in driver's compartment • Made from fireproof non-asbestos heavy weight cloth

Silicon coated on one side and aluminized for heat reflection on the other side

• In the middle is a heavy duty high temp insulation material • Max. ambient temp: 6000 F

Eyelets in the corners to mount with rivets or screws

#64320 **24"** x **18"......\$57.95** #64360 18" x 18"\$54.95

#64380	24" x	12"	\$52.95
#64400	24" x	10"	\$49.50
#64420	12" x	8″	\$28.95



GOOD TYEAR

THICKER PADDING FOR MORE COMFORT

Other track mats use foam that is too soft (it's cheaper) and vinyl covering that won't stand up to years of use (it's cheaper too!). Longacre's Track Mat is more comfortable to use and will last and last.

LONGACRE TRACK MAT

- Makes work under the car comfortable (if not fun!)
- Folds up for easy storage, thick vinyl for durability
- Dirt and oil resistant for quick clean-up

#11175......\$25.95

#11180 Set of 2 track mats......\$42.95

HOT SLEEVE

- Protects arms from burns while working around engine
- Made of durable, heat-resistant Kevlar®
- Will work on either right or left arm
- Sleeve is washable

#11230.....\$**19.95**

LONGACRE PIT GLOVES

- Help protect your hands from injury and burns
- Velcro[™] wrist strap for snug fit
- Synthetic leather palm and fingers for a good feel
- Breathable top for comfort

#11206	Small	\$19.95
#11207	Medium	\$19.95
#11208	Large	\$19.95
#11209	X-Large	\$19.95
#11210	XX-Large	\$19.95



BRAKING SYSTEM EQUIPMENT



BRAKE BALANCE PANEL

- Don't guess see exactly what your brake balance is
- Liquid filled gauges
- Panel inc. 2-1/2" 1500 psi gauges and fittings with bleeders



MINI BRAKE BALANCE PANEL

- Panel includes 1-1/2" 1500 psi gauges and fittings with bleeders
- Liquid filled gauges

#44126.....**\$73.90**





QUICK CHECK BRAKE PRESSURE GAUGES

- Check brake pressures at the caliper
- Set Front to Rear bias for best performance
- NEW Model gauges point up for easier reading
- Install in bleeder valve 1/4" 28 thread OR Metric fits most aftermarket brakes and many factory - (check yours before ordering)

<u>single</u> gauge only - less case - <u>1/4 - 28</u> \$76.90	
vertical pair of gauges & Silver case $\frac{3/8-24}{5.00}$ wertical single gauge only - less case - $\frac{3/8-24}{5.00}$ \$35.90	
pair of gauges & Silver case for <u>GM metric</u> \$76.90 single gauge for <u>GM metric</u> \$35.90	



HYDRAULIC CLUTCH LINE KIT

- SS braided line quickly and easily connects the clutch master cylinder to the slave cylinder
- · Comes complete with fittings for most applications

#28050.....\$**32.95**

BASIC BRAKE BALANCE ADJUSTER

- Spherical bearing shaft supports -friction free, no alignment bind
- Easy turn knob for quick adjustments at speed
- NEW HD non-twisting flex connector won't wrap up
- #44105......**\$45.95**

DELUXE BILLET ALUMINUM BRAKE BALANCE ADJUSTER

- Frictionless Polymer bearing mount for easy, no-bind adjustments
 - Adjust with round knob or with handle (can be easily removed)
 - Detents every 90° make precise adjustments easier. "Click" the exact change you want.
 - NEW HD braided flex connector shorter, won't 'wrap up'
 - · Easy to rivet to firewall (clearance for rivet gun)
 - 3/8" 24 connector to your bias bar







NEW FEATURES

- Adjustable handle small turning radius or large (see at left)
- Wide stance mount helps prevent deflection and wrap-up
- New liteweight design T6 Billet aluminum

#44106.....\$**69.90**





STEEL BRAIDED BRAKE LINES

- Stainless steel braided teflon line with permanently swedged fittings
- 2500 psi working pressure



COMPLETE BRAKE LINE KIT

- Includes 4) SS braided lines to go from the chassis to the wheels, an assortment of pre-flared bendable steel chassis lines, fittings, connectors, frame tabs, Adel™ clamps and wire ties
- Enough parts to do almost any car from a midget to a Sprint Cup car (order caliper fittings separately)

#45215	#3 AN	\$145.90
#45216	#4 AN	\$145.90

NOTE: NOT For Street Driven Cars. Min. Bending Radius 2"

AN Fittings Both Ends

16" #4AN 16" #3AN	\$13.95 \$13.95	#45160	24" #4AN	\$14.95
18" #4AN 18" #3AN	\$14.30 \$14.30		24" #3AN	
22" #4AN 22" #3AN	\$14.70 \$14.70		24" #4AN	\$16.50

NOTE: NOT For Street Driven Cars. Minimum Bending Radius 2"

CALIPER FITTING

- 1/8" NPT, #3 or #4 AN
- Fits most popular models

#45240 **#4** st. **\$4.50** #45230 **#4** <u>90</u>° **\$5.95**

#45243 **#3** st. **\$3.90** #45233 **#3** <u>90</u>° **\$6.25**



#45240

 7/16"-20 #4 AN 90° (fits GM single piston)

#45250

#45250.....**\$4.95**

LONG LEG CALIPER FITTING

• 1/8" NPT 90° with #4 and long leg for extra clearance

#45220 #4 \$6.95





- #3 or 4 AN x 3/16" brake line, "bulkhead" style with jam nut for easy mounting
- CNC machined from lightweight aluminum

#45263 #3 Fitting only..... \$9.95 #45273 #4 Fitting only..... \$9.95

#45283 Frame tab only.... \$2.90



#45286 **#3** fitting & tab . \$12.95

#45288 #4 fitting & tab . \$12.95



- Magnet holds bottle while you bleed your brakes no more spilled fluid
- Hoses connect to bleeder valves bleed one at a time or both at once
- Cap for hoses prevents leakage during storage
- Comes with 1/4" bleeder fitting wrench

#45200 **(2 bottles)**.....\$33.90 #45202 **(1 bottle)**.....\$19.95

BOLT - ON ACCESSORIES - NO WELDING

ADJUSTABLE BRACKETS MOUNT AT MULTIPLE ANGLES -EASIER TO INSTALL!



SMALLER SIZE RADIO BOX FOR NEWER RADIOS

#22560 1-3/4" bar- \$39.95 #22562 1-1/2" bar - \$39.95



LARGE RADIO BOX

- Bolts onto the roll bar
- Protects your valuable radio

#22561 1-3/4" bar...\$59.95 #22563 1-1/2" bar...\$59.95

HELMET HOOK

- Protect your helmet
- Bolts onto roll bar no welding
- · Lightweight billet aluminum, black anodized

#22570 1-3/4" bar\$15.95 #22572 1-1/2" bar\$15.95

UNIVERSAL BRACKET

- Mount mirror, switch panel, etc.
- Lightweight aluminum

EMOTAG

ASTON

1-3/4" bar short....\$17.95 #22755

1-1/2" bar short.....\$17.95 #22757

EMOTAG

EMOTAG



- Quick, easy, neat mounting
- Thicker only 1 bracket needed
- Prevents reservoir distortion
- Lightweight billet aluminum

#22764 1-3/4" bar\$35.90 #22765 1-1/2" bar\$35.90



JINX" ASTON MARTIN VANTAGE VE GTH RACE TEAM: RICHARD NILSSON, WOLFGANG WEBER, NORBERT BERMES

QUICK AND EASY INSTALLATION

WON'T VIBRATE LOOSE



WIDE ANGLE MIRROR KITS

14" MIRROR KIT w. 1/2"- 2-1/2"

Range Bolt-On Brackets #22534 1-3/4"......\$59.95 #22535 1-1/2" bar.....\$59.95

14" MIRROR KIT with 2"-5-1/2"

Range Bolt-On Brackets

#22536 1-3/4"......\$59.95 #22537 1-1/2" bar.....\$59.95

17" MIRROR KIT with 1/2"-2-1/2"

Range Bolt-On Brackets

#22530 **1-3/4"......\$69.95** #22531 **1-1/2" bar.....\$69.95**

17" MIRROR KIT with 2"-5-1/2"

Range Bolt-On Brackets

#22532 1-3/4"......\$69.95 #22533 1-1/2" bar.....\$69.95

MIRROR ONLY

#22544	14"	\$26.50
#22547	17"	\$34.75

BRACKETS ONLY

- No welding bolts to your roll bars
- Brackets CNC machined from billet aluminum

#22538	1/2" to 2-1/2" for 1-3/4" bar\$38.95 / pair
#22539	1/2" to 2-1/2" for 1-1/2" bar\$38.95 / pair
#22540	2" to 5-1/2" for 1-3/4" bar\$39.95 / pair
#22541	2" to 5-1/2" for 1-1/2" bar \$39.95 / pair

3-3/4" SPOT MIRROR -BOLTS ON



- Mounts on driver's or passenger's side
- Adjusts easily
 Bolts in place solidly

#22548	3-3/4" Spot Mirror for 1-3/4" bar	. \$44.95
#22540	3-3/4" Snot Mirror for 1-1/2" bor	\$11.05



BILLET REAR END BREATHER KIT

- Includes vent, hardware and hose for a complete installation
- Quick, professional, won't leak
- Clamp-on design

#22568	1-3/4"	\$40.95
#22569	1-1/2"	\$40.95

BILLET REAR END BREATHER

No welding required

#22564 **1-3/4"......\$29.95** #22566 1-1/2".....\$29.95







LIGHTWEIGHT ALUMINUM HOOD PIN KITS

 Includes pins, jam nuts, scuff plates and flip style safety pins

#23500 1/2"-20 Set of 2 ..\$9.95 #23502 1/2"-20 Set of 6 \$27.95

#23510 3/8"-24 Set of 2 ..\$9.95



WELDING BOSSES FOR HOOD PINS

#23625 1/2"-20 (6)\$6.95 #23650 **3/8"-24 (6)\$6.95**

STEEL HOOD PIN KIT

#23600

3/8-24.....\$11.95



LONGACRE RADIATOR CAPS

#75260 22-24 psi\$11.95 29-31 psi\$16.50 #75265



TORSION CLIP HOOD PIN REPLACEMENTS

#23550 Pack of 2..... \$3.95



Stant RACING RADIATOR CAPS

#75000 19 lb. with lever \$24.95 #75050 22 lb. with lever \$24.95 #75200 22 lb. NO lever..... \$24.95





Light weight aluminum mounts

FENDER SUPPORT KIT

- 2 flexible supports made from lightweight break resistant polymer material
- Springs back to shape if bent
- Includes all hardware for a quick and professional installation

\$35.95/pair #23720 cut rod to length #23740 adjustable length \$41.95/pair New smaller 1-5/8" ball

BILLET ALUMINUM SHIFTER BALLS

NEW design for even better heat insulation. Don't burn your hand late in the race!

2" ball: Extra holes are drilled and mounted with a stainless steel bolt (SS transfers heat poorly). Cooler shifting!

• NO INSERT to come out; ball won't come off in your hand during the race

• One piece CNC machined billet aluminum

#22601 3/8"-16 2" dia......\$38.95

#22607 3/8"-16 1-5/8" dia......\$29.95 (1-5/8" ball mounts directly to shifter arm stud)







SHIFTER ARM

- CNC machined billet aluminum
- Lightweight yet strong
- To replace heavier steel original
- Slotted bottom hole to install easier

#22613...Shifter stick 3" OFFSET....\$62.90

SHIFTER BOOT WITH QUICK ACCESS MOUNTING PLATE

- Fire and grease resistant material
 - High temperature liner seals out the heat
 - Removes in seconds for quick transmission changes

#22615 **\$99.95**

SPOILER SUPPORTS

ULTRA LIGHT WEIGHT

ALL ALUMINUM

Save 1/2 lb. or more

- CNC machined billet aluminum, black anodized
- High strength, lightweight tapered tube
- Bolts on easily and uses specially built aluminum Heim joints to adjust for any angle

#23705 5" support......\$23.95 #23706 6" support......\$23.95 8" support......\$24.95 #23708

(Length shown is the rod. Heim joints add 1" overall, pivot center-to-center. Adjustment is +1-1/2" beyond this. 6" support will be center-to-center min 7", max 8-1/2".)

BACKING DISK FOR SPOILER SUPPORT

Use to support Lexan® spoiler or use to fasten spoiler to deck lid

#23702 Pack of 4.....\$13.75





STEERING WHEEL ACCESSORIES

PRECISION FIT SPLINED HUB FOR BETTER STEERING CONTROL

Any play in the steering - including the hub - takes away control from the driver, letting the car 'wander around'. This precision

hub has a precision machined spud and Hard Anodized splined hub for a super tight fit, yet is easy to remove and install.

Plus, there are multiple sets of mounting holes so you can 'clock' your wheel 3 times closer.

For safety there are 2 sets of retaining grooves, If you don't get the ring engaged it will catch on the second safety groove rather than come off on the track.

The steel 'spuds' can be installed on both 3/4" and also 5/8" shafts.



Splined hub - pull ring release with double safety grooves on weld-on spud #56605.....**\$69.90**



STEERING DISCONNECTS

- Hex type
- Weld to 3/4" or 5/8" (karts) steering shafts
- Aluminum hub
- Double safety grooves

#56600 Hex hub - push button release......\$31.95

ALL HUBS AND SPUDS INCLUDE A SECOND SAFETY GROOVE FOR YOUR PROTECTION.







HI DENSITY

STEERING WHEEL NOSE PAD

BETTER PADDING. SEE YOUR GAUGES MORE EASILY

- Triangular shape improves safety and visibility of dash
- Uses material similar to our Hi Density roll bar padding for better protection

.....\$23.95 #56890



STEERING WHEEL ALIGNMENT INDICATOR

- Put your steering wheel on exactly the same way each time
- Bolts under steering wheel and onto the shaft
- Lightweight billet aluminum

#56700 For 3/4" shaft \$43.95

STEERING WHEEL HOOK

- Hang your wheel out of the way
- Bolts on no welding

#22576 1 3/4"......\$15.95 #22577 **1** 1/2"......\$15.95



RACE CAR STEERING WHEELS

LLTRA LIGHTWEIGHT LNCOATED ALUMINUM WHEELS



184 HOLES CNC DRILLED TO SAVE WEIGHT

COUNT THEM!





These DRILLED wheels are 1/2 the weight of others.



- These are drilled on 2 sides for additional weight savings (others brands are usually only drilled on 1 side).
 - Shot peened rim for good grip.
- Holes give even better grip.

	Uncoated aluminum - DRILLED - dished - 2.5".\$79.90 Uncoated BLACK - DRILLED - dished - 2.5"\$84.90
	Uncoated aluminum - FLAT DRILLED
	Uncoated aluminum - smooth - dished - 2.5" \$52.90 Uncoated aluminum w. BUMPS - dished - 2.5" \$62.90
	Uncoated BLACK - DRILLED - dished - 2.5"\$79.90 Uncoated aluminum - DRILLED - dished - 2.5"\$79.90
#56834 14 "	Uncoated aluminum - smooth - dished - 2.5"\$52.90

These wheels have a high grip polyurethane coating (except Ultra Light Uncoated)

ALUMINUM SPOKES WITH SMOOTH GRIP

#56801 15" Black Smooth grip - dished - 2.75" .. \$53.50

#56803 15" Blue Smooth grip - dished - 2.75" .. \$53.50

#56805 15" Red Smooth grip - dished - 2.75" .. \$53.50


#56811 17" Black Smooth grip - dished - 2.75" .. \$53.95

#56813 17" Blue Smooth grip - dished - 2.75" ..\$39.95*

#56815 17" Red Smooth grip - dished - 2.75" ..\$39.95*

(* special close-out pricing on 56813 & 56815 - limited supply)







"Fat" GRIP ALUMINUM WHEEL

- Thicker rim for a better grip and less wrist and arm strain ideal size for long races
- 15" dished aluminum wheel

#56809 15" Black - Smooth grip - dished - 2.75" \$67.95



BUMP GRIP ALUMINUM SPOKES

#56820 15" Black With bumps - dished - 2.75" \$64.50

#56825 17" Black With bumps - dished - 2.75" \$64.50



KART STEERING WHEELS

- 13" or 14" diameter
- Lightweight aluminum
- 14" wheels are uncoated and shot peened for good grip

#56830 13" Black dished - 2.75" \$49.95

DRILLED Uncoated Aluminum\$79.90

#56834 Ultra light 14" Uncoated Aluminum - shot peened. \$52.90 #56835 Ultra light 14" Drilled



STEEL WHEELS

#56841 15" Black Smooth grips - dished - 2.75" \$44.95

#56851 17" Black Smooth grips - dished - 2.75" \$46.95

#56859 17" Black "Bump' grips - dished - 2.75" \$34.95* (* special close-out pricing - limited supply)

ROLL BAR PADDING










DOOR BAR PADDING MAT

- Protect your left elbow, arm, hand and wrist
- Made from fire resistant padding similar to our High Density roll bar padding but slightly softer
- Saves you tons of time no need to cut and fit several separate pieces
- Mounts quickly with adjustable molded-in straps
- Sharp looking too with a clean appearance & rounded edges
- 39.5" x 16 .5" x 1" thick









- Helps prevent broken throttle arms with a positive stop
- Lightweight aluminum, won't change in use

#32730	Holley® 4 bl	\$35.95
"00=00		407.05

#32732 Holley® 2 bl\$37.95



CARB BUSHINGS

#32707 Split bushing \$5.95 for Holley® carbs



THROTTLE RETURN SPRING BRACKET KITS

- Lightweight aluminum bracket, 2 springs, Holley® carb bushing and miscellaneous hardware
- Only fits small block Chevy

#32710

Short - for low or tall air cleaners.....\$23.90



REPLACEMENT THROTTLE RETURN SPRING

Pack of 2 \$6.95 #32500



32750



• Includes hardware to bolt on nearly any Holley® carburetor

#32740.....\$37.90

ALUMINUM AIR CLEANER STUD KIT

- Includes aluminum stud & thumb knob, air cleaner lid mounting stop & jam nut
- Mounting stop & jam nut go under air cleaner lid so you can tighten the thumb knob without distorting the lid
- Set screw in thumb knob keeps it from coming loose beats duct tape!
- Built-in rubber seal keeps dust out of your engine
- Top thread 5/16", bottom carb thread 1/4" or 5/16"

#32750		\$30.90
5/16"	carb thread - Holly®	
#22752	-	¢20.00

1/4" carb thread - other

Replacement Thumb Knob



CARE LINKAGE KIT

- Includes 2 all metal rod ends, aircraft aluminum tube, Holley® carb bushing, 2 return springs, bolts and nuts
- Just bend to clear air cleaner, cut to length, thread one end (requires 1/4-28 tap)
- Easily forms to any car or use straight
- 6061 T6 Heat treated aluminum alloy is tough to bend but stays to shape in use, won't straighten out and cut throttle travel, costing you precious horsepower.

DELUXE CARB LINKAGE KIT

- All the parts you need in one handy kit
- Heat treated aluminum tube once formed won't straighten out and cut throttle travel
- Use straight or formed to clear air cleaner (requires 1/4-28 tap)
- Includes 2 all metal rod ends, 6061 T6 aircraft aluminum tube, Holley® carb bushing, 2 return springs & bracket, bolts and nuts and adjustable throttle stop
- Anodized red lightweight aluminum
- Only fits small block Chevy

#32720.....**\$77.95**

BRAIDED TEFLON FUEL LINE FROM CELL TO PUMP

- Best possible fuel flow no motor lean out
- Smooth bore #8 AN 1/2" Teflon fuel line won't collapse at high fuel draw
- Ends installed, ready-to-use
 Saves time and hassle



#33900 144" length \$103.90

(for 102-114" wheelbase cars)

KEEP EVERYTHING IN ONE PLACE-AT THE TRACK OR AROUND THE SHOP

17" by 13_{1/4"} by 5" #50522 \$64.95

FOAM LINED [1/8"] SILVER CASES

- Store small parts neatly, not rolling around in your tool box
- Rivets, drills, stopwatches, tire gauges, durometer, etc.



81/4" by 4" by 31/4" 91/4" by 31/4" by 11/4" #50512 . . \$14.95 #50516 \$15.95

10" by 61/4" by 31/4" #50514 \$16.95



9 9/16" by 7" by 13/4" #50518 . . . \$15.95











Lexan™ CLEANER & POLISH

- #1 Cleaner removes dirt and leaves a glaze that cuts static and repels dust
- #2 Polish to remove fine scratches and haze works GREAT for polishing car paint too, removes oxide & skuffs
- #3 for deeper scratches

#63500 **#1 cleaner**......\$7.95 #63600 **#2 polish**.....\$8.95 #63700 **#3 polish**.....\$9.95

Try the #2 (red bottle) for polishing your street or show car.

The very fine polish removes minor scratches and skuffs and leaves a beautiful mirror finish without removing excessive paint like rubbing compound can.



LONGACRE PIT GEAR BAG

- Heavy duty nylon construction
- 28" x 14.75" x 13.75"

#11911.....**\$29.95**

BLACK TWILL HAT

#11655.....**\$9.95**



